

# Blue Cross & Blue Shield of Rhode Island

# BCBSRI Blue Gateway SFTP Connection & Transmission Procedures

Version 1.3 Status: Published

November 20, 2018

Blue Cross & Blue Shield of Rhode Island BCBSRI BlueGateway
This document may be revised and republished if and when Blue Cross & Blue Shield of Rhode Island makes improvements and/or changes to any referenced product, process or program.
The information and contents of this document and any notes or handouts, if any (together "document"), contain confidential and proprietary information, and are not to be disseminated, reproduced, printed, translated or transmitted in any form, in whole or in part, without the prior written consent or express permission of Blue Cross & Blue Shield of Rhode Island. Use and distribution limited solely to authorized personnel.
2011 © Blue Cross & Blue Shield of Rhode Island
All Rights Reserved.

#### **PREFACE**

The BCBSRI Blue Gateway document supplements the BCBSRI Companion Guides. Its purpose is to provide trading partners with instructions on transmitting electronic data to Blue Cross & Blue Shield of Rhode Island (hereinafter "BCBSRI").

#### **DISCLAIMER**

This document is considered a living document, and as such, the information provided herein will be subject to change after September 22, 2011 in the event that BCBSRI revises its policies or HIPAA Transactions and Code Sets law is updated or amended.

# **Table of Contents**

1.0	Introduction	1
2.0	Scope	1
3.0	Contact Information	1
4.0	Establishing a Connection	1
5.0	Connecting to BCBSRI Blue Gateway	
	5.1 Logging On	2
	5.2 Uploading/Sending a File	3
	5.3 Downloading/Receiving a File	5
6.0	Provider Control Reports	7
7 0	Document Version Control	Я

Page iii

#### 1.0 Introduction

This document provides instructions for connecting to and using BCBSRI Blue Gateway, a Webbased application which utilizes SFTP (Secure File Transfer Protocol) protocol over an Internet connection. It allows the submission and receipt of HIPAA transaction responses, and enables the user to view history files (directory) of all transactions sent and received for up to 20 days. Use this document in conjunction with the BCBSRI EDI Companion Guides for each transaction.

#### 2.0 Scope

The procedures in BCBSRI Blue Gateway apply to all of the following transactions:

270/271 Health Care Eligibility Benefit Inquiry and Response

276/277 Health Care Claim Status Request and Response

278 Health Care Services Review - Request for Review and Response

820 Payroll Deducted and Other Group Premium Payment for Insurance Products

834 Health Care Benefit Enrollment and Maintenance

837 Health Care Claim: Institutional

837 Health Care Claim: Professional

837 Health Care Claim: Dental

835 Health Care Claim Payment Advice

#### 3.0 Contact Information

BCBSRI will work closely with its trading partners to establish effective communication protocols and to resolve any connectivity issues that may arise regarding the exchange of HIPAA-related electronic transactions.

The following contact information is provided to assist in the process of implementing all transactions:

#### For Partner Testing:

HIPAA EDI Testing Support business hours are Monday through Friday, 8:00 AM to 4:30 PM.

Email Address: HIPAA.EDI.Support@bcbsri.org

Applicable Web sites: www.BCBSRI.com

#### For Production:

Call the Information Technology (IT) Service Desk, which supports BCBSRI, at 401-751-1673 or 1-855-721-4211.

#### 4.0 Establishing a Connection to BCBSRI Blue Gateway

In order to submit and receive EDI files electronically to Blue Cross and Blue Shield of Rhode Island, you must establish a connection to our network. You must complete the EDI Data Transfer Worksheet to obtain connectivity to our network. The following connectivity options are currently available: HTTPS and SFTP.

Please refer to the connectivity document located at https://www.bcbsri.com/BCBSRIWeb/providers/provider network system/HIPAA.jsp

or

https://www.bcbsri.com/BCBSRIWeb/employers/companion\_guides.jsp

# 5.0 Connecting to BCBSRI Blue Gateway

### 5.1 Logging on using SFTP:

Using your SFTP(many different versions are available as freeware) software (we use Filezilla SFTP), enter the information provided to you upon completion of the registration process. This address will connect to the BCBSRI Blue Gateway (Sterling Commerce) application home page.

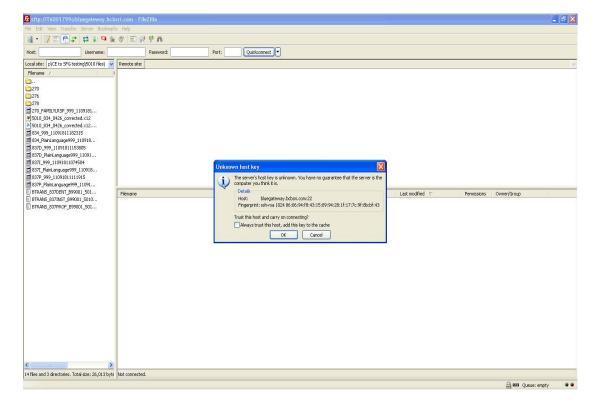
Host Name: bluegateway.bcbsri.com

**UserID**: Your Mailbox ID, T00XXXXX (Test) or P00XXXXX (Production)

**Password:** Your password assigned during the setup of SFTP process for each zone

(Test/Prod)

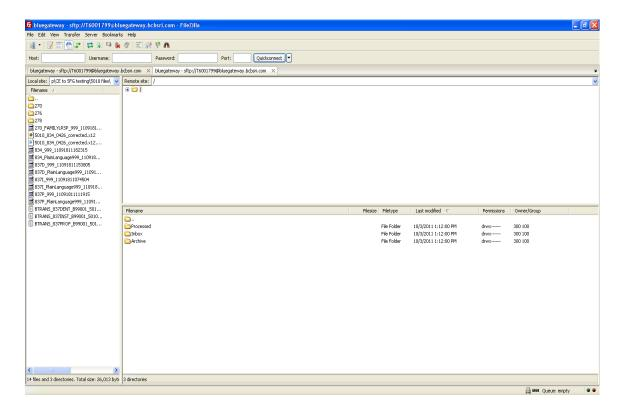
**Port:** 22



Login using your Userid and Password for BlueGateway.

IMPORTANT: Both the User ID and password are case sensitive. An alpha-leading User ID and a randomly assigned password will be provided by BCBSRI. The User ID prefixes will change from "T" (for Test) to "P" (for Production). The unique password assigned for testing will be replaced by a new production password. The password can be 'locked' if a user logs in 3 or more times with an incorrect Userid/Password combination. Call the Information Technology (IT) Service Desk, which supports BCBSRI, at 401-751-1673 or 1-855-721-4211 for assistance.

The following screen will be displayed upon successful login.



#### 5.2 Uploading/Sending a File

- 1. Locate the file you wish to submit on your system and double click. File must be uploaded to the Root directory, '*I*'
- 2. Hit Refresh button, F5, to view the uploaded/processed files

lected 1 file. Total size: 3,113 bytes

bluegateway - sftp://T6001799@bluegateway.bcbsri.com - FileZilla Username: Password: Quickconnect bluegateway - sftp://T6001799@bluegateway.bcbsri.com × bluegateway - sftp://T6001799@bluegateway.bcbsri.com × Local site: p\CE to SFG testing\5010 files\ v Remote site: /Processed Archive 278 3 270\_FAMILYLR5P\_999\_1109181... \$\infty\$ 5010\_834\_0426\_corrected.x12 5010 834 0426 corrected.x12... | \$010,834\_0426\_corrected.x12.... | \$04\_999\_11091811182315 | \$084\_Plant.anguage999\_110918... | \$08370\_999\_11091811153805 | \$08370\_Plant.anguage999\_11091... | \$08371\_Plant.anguage999\_110918... | \$08371\_Plant.anguage999\_110918... | \$08370\_Plant.anguage999\_110918... 3837P\_PlainLanguage999\_11091...
BTRANS\_837DENT\_B99001\_501... BTRANS 837INST B99001 5010. BTRANS\_837PROF\_B99001\_501... 005010X222A1 837 20111003 130411 269275.edi 2,598 EDI File 10/3/2011 1:04:00 PM 200 100 004010X096A1\_837\_20111002\_112603\_262735.edi 005010X222A1\_837\_20111002\_112503\_262729.edi 161,195 EDI File 10/2/2011 11:26:00 AM 200 100 30 00401009841 [837, 20111002, 112503, 262794 ed 30 00401009841, 837, 20111002, 112103, 262794 ed 31 00401009841, 837, 20111002, 112103, 262794 ed 31 00401009841, 837, 20111002, 112103, 262794 ed 31 004010098999, 111002(10599861, 20111002, 20111002, 2011102, 20111002, 20111002, 20111002, 20111002, 20111002, 20111002, 20111002, 20111002, 20111002, 20111002, 20111002, 20111002, 201110 7,061 EDI File 10/2/2011 11:25:00 AM 200 100 161.195 EDI File 10/2/2011 11:21:00 AM 10/2/2011 11:21:00 AM 10/2/2011 11:10:00 AM 10/2/2011 11:10:00 AM 10/2/2011 11:07:00 AM 10/2/2011 11:07:00 AM 10/2/2011 11:05:00 AM 200 100 200 100 200 100 200 100 200 100 551 EDI File 614 10531570 File 10/2/2011 11:02:00 AM 200 100 10/2/2011 11:00:00 AM 200 100 322 10531571 File 10/2/2011 11:00:00 AM 200 100 1,213 EDI File 562 EDI File 10/2/2011 10:59:00 AM 200 100 10/2/2011 10:58:00 AM 200 100

A file is placed in the "Inbox" area while it is being processed.

Once the file is Uploaded and Processed it will be moved from the /Inbox, to the /Processed Directory. Any 999's or 999 Plain Language Reports will be posted back into the /Inbox for the Trading Partner to retrieve. Once they are retrieved/downloaded, they are moved into the /Processed folder for 20 days

499 EDI File

499 EDI File 7,869 EDI File 13,917,116 EDI File 506 EDI File 613 10384090 File 506 EDI File

10/2/2011 10:55:00 AM

10/2/2011 10:53:00 AM 10/2/2011 10:51:00 AM 10/2/2011 10:51:00 AM 10/2/2011 10:50:00 AM 10/2/2011 10:50:00 AM

200 100

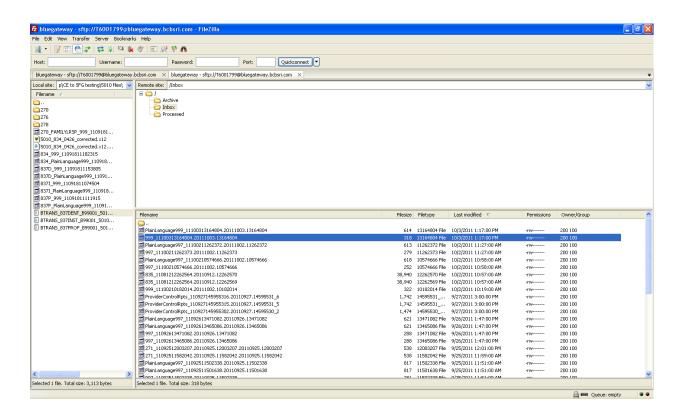
The BCBSRI Blue Gateway will automatically route the inbound file from the Trading Partner to the correct area for processing. You no longer need to select a 'Batch ID' such as 837P CORP, 837I\_CORP or 837D\_Corp.

You will need to click the 'REFRESH' key in order to refresh the contents of your /Processed Files directory. Any files that are for the Trading Partner to download/receive to their system will be in the /Inbox directory on this screen. This will be where your 999's and 999 Plain Language Reports will be posted. If you do not see these reports within a few minutes of your transmission, that means there was a problem with your file.

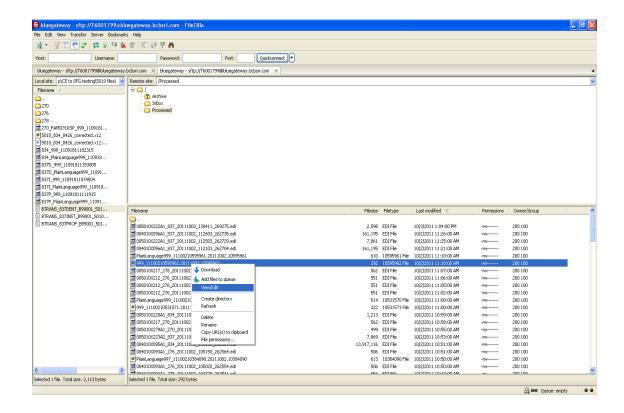
These reports MUST be monitored by the Trading Partner. If they are not received, please contact the Information Technology (IT) Service Desk at 401-751-1673 or 1-855-721-4211 for assistance.

#### 5.3 Downloading/Receiving a File from BCBSRI's Blue Gateway

1. Select the /Inbox directory to view the files on the BCBSRI Blue Gateway window.



2. Locate the file you wish to download to your system, and click on it. A Window will appear confirming that you wish to view/download the file. Select OK button to continue.



Once you have retrieved/saved your file, it will be moved from the /Inbox to /Processed directory. It will remain here for 30 days, after which it will be purged.

#### 6.0 Provider Control Reports

The two types of Control Reports available to trading partners in the directory are: **Submitter Summary Reports** (Batch Control Reports) and **837 Rejected Claims Error Reports**. These Control Reports are generated every business day cycle.

The **Submitter Summary Reports** (Batch Control Report) shown below details the number of batches submitted, the number of accepted or rejected claims per batch and corresponding charges.

.CLP530/CLI	R585			BLUE CROSS BL	UE SHIELD RHODE	ISLAND	
10/16/03 12:10:02			DAILY CLAIM FOR	MATTER - CONTRO	L REPORT		
*** TEST ***			PROFESSIONAL 8	37 SUBMITTER SU	MMARY REPORT		
******	*****	******	******	*****	******	*****	****
	SUBMITTER:	T0001	799		BA'	TCH CONTROL:	T0001799
		PNS T	EST FILE				610017
		15 LAS	SALLE SQ				20031016
		PROVII	DENCE, RI 02903				1019
							00000900
******	*****	******	******	*****	******	*****	*****
	A	CCEPTED	ACCEPTED	ACCEPTED	REJECTED	REJECTED	
SUBMITTE	R NO	BATCHES	CLAIMS	CHARGES	BATCHES	CLAIMS	
*****	*****	******	*****	*****	*****	*****	*****
T0001799	9	1	7	8,315.00	0	0	

The 837 **Rejected Claims Error Report** below details the rejected claims itemized by patient, service date, charge and reason.

1CLP531/CLR581 BLUE CROSS BLUE SHIELD RHODE ISLAND PAGE: 12/01/2010 19:09:43 CLAIM EDIT PROGRAM -- CLAIM LEVEL REJECTS \*\*\* PRODUCTION \*\*\* PROFESSIONAL 837 REJECTED CLAIMS ERROR REPORT SUBMITTER NUMBER: P0001799 BATCH NUMBER: 000300251 0 SUBMITTER NAME: TEST submitter ADDRESS: 500 Exchange Street Providence, RI 02903 0PATIENT CONTROL # OR SERVICE CLAIM PROVIDER INVALID **RELATED** CLEARING HOUSE # PATIENTS NAME START DT CHARGES NUMBER REASON DATA CONTROL NEI26RSP-00063 C551 INVALID LID PREFIX Lastname JANET 11/29/10 1,300.00 MMM210A50605 NEI26RSP-00076 LASTNAME BIBIA 11/30/10 260.00 S110 BCBS ID# INCORRECT AAA0456939013 0 TOTAL REJECTED CLAIMS - 2 TOTAL ACCEPTED CLAIMS - 45 TOTAL ACCEPTED AMOUNT -\$33,662.00

## 7.0 Document Version Control

Version Number	Date	Modified By	Comments/Revision Details
1.0	November 9, 2011	D.Santos	Published version for BCBSRI Blue Gateway SFTP procedures
1.1	March 2, 2012	D.Santos	Removed Partner Testing phone number
1.2	October 29, 2014	D.Santos	Updated IT Help Desk telephone number
1.3	November 20, 2018	D. Santos	Updated file retention period Section 5.2