Blue Cross Dental has outlined our coverage guidelines and clinical policies to promote our members' health. We have based these guidelines on professional standards and the input of our Dental Constituency Advisory Committee (DCAC), which includes licensed, practicing Rhode Island dentists. DCAC gives significant input regarding clinical parameters of care and helps to define the dental community's standard of care. We review our policies annually, and more frequently if needed, to determine clinical appropriateness.

This document utilizes the most current ADA Current Dental Terminology (CDT) coding. For each code, we have outlined coverage guidelines including frequency, age limitations, clinical criteria and relationship to other codes, when applicable. We have also noted:

- When procedures are *not covered* benefits and thus become billable to the member.
- When procedures are *considered integral* to a greater procedure and therefore a Blue Cross Dental participating dentist may not bill the member.
- Codes that require supporting documentation, including details on the documentation, for Dentist Advisor review. Participating dentists that are part of our Provider Off Review Program are exempt from these requirements with the exception of all Implant services (D6000-D6199) and Unlisted procedures (D x999).

Please note that member benefits are determined by our coverage guidelines and clinical policies and the terms of the member's Subscriber Agreement. However, some employers customize their employees' benefits, making it important to always check benefits and eligibility before performing services at My Patients' Benefits on <u>www.unitedconcordia.com</u>.

Additionally, coverage guidelines for qualified plans under the Affordable Care Act are set forth by the Federal government and may differ from Blue Cross Dental guidelines. Please refer to the Pediatric Dental Benefit section at the end of this guide.

Please use this guide to determine the correct code to describe the services you have provided to your patient. For additional information about billing, please refer to our Participating Dentist Administrative Manual at <u>www.bcbsri.com/providers/dental</u>.

DENTAL COVERAGE POLICY – Addt'l Procedures to construct new Crown under existing partial denture framework

EFFECTIVE DATE: 01/01/2016 POLICY LAST UPDATED: 09/01/2016

Blue Cross Blue Shield

of Rhode Island

INTERNAL POLICY DESCRIPTION:

CODES:

D2971 -Additional procedures to construct new crown under existing partial denture framework

CRITERIA:

LIMITATIONS:

DOCUMENTATION:

FREQUENCY:

1 per 5 years Additional procedures within the 5 years are not covered and are member liability.

RELATIONSHIP TO OTHER CODES: (for payment purposes)

PER ADA CDT 2018

DENTAL COVERAGE POLICY - Adjustments to Dentures



EFFECTIVE DATE: 01/01/2016 POLICY LAST UPDATED: 09/01/2016

INTERNAL POLICY DESCRIPTION:

Adjustments to complete/partial dentures within six months of delivery are considered part of the initial placement and not billable to the patient. After the six-month period, benefits are limited to one adjustment in a 12-month period.

CODES:

D5410 - Adjust complete denture-maxillary D5411 - Adjust complete denture-mandibular D5421 - Adjust partial denture-maxillary D5422 - Adjust partial denture-mandibular

CRITERIA:

No review required.

LIMITATIONS:

DOCUMENTATION:

FREQUENCY:

Limited to one (1) adjustment in a 12-month period Additional adjustments are not covered and are member liability.

RELATIONSHIP TO OTHER CODES: (for payment purposes)

PER ADA CDT 2018

DENTAL COVERAGE POLICY- Alveoloplasty



EFFECTIVE DATE: 01/01/2016 POLICY LAST UPDATED: 09/01/2016

INTERNAL POLICY DESCRIPTION:

Alveoloplasties are limited to once per quadrant in a five-year period.

CODES:

D7310 - Alveoloplasty in conjunction with extractions-four or more teeth or tooth spaces, per quadrant D7311 - Alveoloplasty in conjunction with extractions-one to three teeth or tooth spaces, per quadrant D7320 - Alveoloplasty not in conjunction with extractions-four or more teeth or tooth spaces, per quadrant quadrant

D7321- Alveoloplasty not in conjunction with extractions-one to three teeth or tooth spaces, per quadrant

CRITERIA:

No review required.

LIMITATIONS:

DOCUMENTATION:

FREQUENCY:

RELATIONSHIP TO OTHER CODES: (for payment purposes)

D7311 is considered integral to extractions if performed by same dentist on same date. A participating dentist may not bill the member.

PER ADA CDT 2018

DENTAL COVERAGE POLICY – Amalgams and Composites



EFFECTIVE DATE: 09/01/2016 POLICY LAST UPDATED: 09/01/2016

INTERNAL POLICY DESCRIPTION:

Amalgam and composite restorations are placed to restore functionality to a tooth that has been broken down by caries (decay) or fractured. Restorations may be made to permanent and/or primary teeth and may involve one to four or more surfaces of a tooth.

The placement of amalgam or composite restorations includes liners, base, pulp cap, bonding adhesive and polishing. Local anesthesia is considered to be part of the restorative procedure. Most subscriber contracts state that composite (white) restorations on posterior teeth are not a covered benefit; however, the allowance for the corresponding amalgam (silver) restoration (same tooth surfaces) is made for this restoration, with the <u>patient responsible for payment of the difference between the amalgam allowance and the dentist's charge for the composite restoration.</u>

When restorations with multiple surfaces on the same tooth are submitted, processing is as follows:

For anterior and/or posterior teeth, a combination of occlusal (or incisal) surfaces and interproximal surfaces - pay as <u>one</u> multi-surfaced restoration with each submitted surface represented, (i.e., #3 MOB), each surface considered ONCE for a restoration.

The buccal surface on a posterior restoration may be considered as a separate one-surface restoration if it is NOT connected to the other restoration(s) and a different material is used

CODES:

D2140 -Amalgam-one surface, primary or permanent

D2150 - Amalgam-two surfaces, primary or permanent

- D2160 Amalgam-three surfaces, primary or permanent
- D2161 Amalgam-four or more surfaces, primary or permanent
- D2330 -Resin-based composite-one surface, anterior
- D2331 -Resin-based composite-two surfaces, anterior
- D2332 -Resin-based composite-three surfaces, anterior
- D2335 -Resin-based composite-four or more surfaces or involving incisal angle (anterior)
- D2390 -Resin-based composite crown, anterior
- D2391 -Resin-based composite-one surface, posterior
- D2392 -Resin-based composite-two surfaces, posterior
- D2393 -Resin-based composite-three surfaces, posterior
- D2394 -Resin-based composite-four or more surface, posterior

D2990 – Resin infiltration of incipient smooth surface lesions: Not covered and is considered member liability.

CRITERIA:

No review required.

LIMITATIONS:

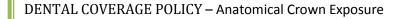
DOCUMENTATION:

FREQUENCY:

Benefits for the replacement of an existing amalgam/composite restoration are payable after 12months have passed since the previous placement the restoration. If a filling (same surfaces) is replaced within 12-month period by same participating dentist/office, it is considered integral to the initial filling placement. A participating dentist may not bill the member.

RELATIONSHIP TO OTHER CODES: (for payment purposes)

PER ADA CDT 2018





EFFECTIVE DATE: 01/01/2016 POLICY LAST UPDATED: 11/14/2013

INTERNAL POLICY DESCRIPTION:

This procedure is utilized in an otherwise periodontally healthy area to remove enlarged gingival tissue and bone (ostectomy) to provide an anatomically correct gingival relationship.

CODES:

D4230-Anatomical crown exposure-four or more contiguous teeth per quadrant: Not covered and is member liability.

D4231-Anatomical crown exposure-one to three teeth per quadrant: Not covered and is member liability.

CRITERIA:

LIMITATIONS:

DOCUMENTATION:

FREQUENCY:

RELATIONSHIP TO OTHER CODES: (for payment purposes)

PER ADA CDT 2018

DENTAL COVERAGE POLICY-Anesthesia



EFFECTIVE DATE: 01/01/2016 POLICY LAST UPDATED: 09/01/2016

INTERNAL POLICY DESCRIPTION

Local anesthesia is considered integral to the operative procedure(s) performed, and there is no separate benefit. A participating dentist may not bill a member for integral services. General anesthesia and intravenous sedation are a separate benefit when performed in conjunction with specific oral surgery procedures.

CODES:

D9210 - Local anesthesia not in conjunction with operative or surgical procedures: Integral to the greater procedure. A participating dentist may not bill the member.

D9211 - Regional block anesthesia: Integral to the greater procedure. A participating dentist may not bill the member.

D9212 - Trigeminal division block anesthesia: Integral to the greater procedures. A participating dentist may not bill the member.

D9215 - Local anesthesia in conjunction with operative or surgical procedures: Integral to the greater procedure. A participating dentist may not bill the member.

D9219 – Evaluation for deep sedation or general anesthesia: Integral to administration of the anesthesia. A participating dentist may not bill the member.

D9222 – Deep sedation/general anesthesia – first 15 minutes

D9223 – Deep sedation/general anesthesia – each additional 15 minutes

D9230 - Inhalation of nitrous oxide / anxiolysis, analgesia: Not covered and is considered member liability.

D9239 - Intravenous conscious sedation/analgesia- first 15 minutes

D9243 – Intravenous conscious sedation/analgesia – each additional 15 minutes

D9248 - Non-intravenous conscious sedation: Not covered and is considered member liability.

CRITERIA:

LIMITATIONS: Benefits for general anesthesia and IV sedation are limited to coverage only when performed in conjunction with the following procedure codes:

D7210-D7251; D7260-D7261; D7280-D7286; D7290; D7340-D7350; D7471-D7473; D7485; D7520 & D7521; D7610-D7671; D7830; D7999 - if determined by Dental Consultant

D9220/9221: Limited to 60 minutes. Any charge exceeding 60 minutes is not covered and is considered member liability.

If additional units are needed, consideration will be made for coverage on an individual basis with rationale and treatment notes.

FREQUENCY: N/A

DOCUMENTATON:

A detailed narrative, along with any clinical documentation that is available, including X-rays, treatment chart, photo, etc.

RELATIONSHIP TO OTHER CODES: (for payment purposes)

PER ADA CDT 2018

DENTAL COVERAGE POLICY-Apexification/Recalcification



EFFECTIVE DATE: 09/01/2016 POLICY LAST UPDATED: 09/01/2015

INTERNAL POLICY DESCRIPTION

Apexification and recalcification procedures are performed in circumstances of traumatic injuries to the apices, or incomplete closure of the apex/apices of a permanent tooth. X-rays and intra-canal medication are necessary in these cases.

CODES:

D3351 - Apexification/recalcification- initial visit (apical closure/calcific repair of perforations, root resorption, pulp space disinfection, etc.) "Includes opening tooth, preparation of canal spaces, first placement of medication and necessary radiographs. (This procedure may include first phase of complete root canal therapy.)"

D3352 - Apexification/recalcification - For visits in which the intra-canal medication is replaced with new medication and necessary radiographs. (This procedure may include first phase of complete root canal therapy)

D3353 - Apexification/recalcification-final visit (include completed root canal therapy-apical closure/calcific repair of perforations, root resorption, etc.)

D3355 - Pulpal regeneration - initial visit (includes opening tooth, preparation of canal spaces, placement of medication)

D3356 - Pulpal regeneration - interim medication replacement

D3357 - Pulpal regeneration - completion of treatment (does not include final restoration)

CRITERIA:

No review required.

LIMITATIONS:

Not covered on primary teeth and permanent teeth of members over age 15.

DOCUMENTATION:

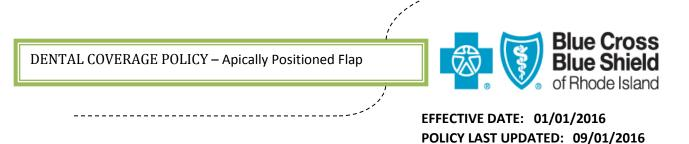
FREQUENCY:

D3355, D3356, D3357- Covered once per tooth per lifetime.

RELATIONSHIP TO OTHER CODES: (for payment purposes)

Root canal treatment will be offset by the amount benefitted for pulpal regeneration when pulpal regeneration was done within 12 months prior to the root canal treatment.

PER ADA CDT 2018



INTERNAL POLICY DESCRIPTION:

This procedure is used to preserve kerantinized gingiva in conjunction with osseous resection and second stage implant procedure. Procedure may also be used to preserve kerantinized/attached gingiva during surgical exposure of labially impacted teeth, and may be used during treatment of peri-implantitis.

CODES: D4245-Apically positioned flap

CRITERIA:

LIMITATIONS:

DOCUMENTATION:

FREQUENCY:

RELATIONSHIP TO OTHER CODES: (for payment purposes)

Considered integral to the greater procedure. A participating dentist may not bill a member.

PER ADA CDT 2018

DENTAL COVERAGE POLICY-Apicoectomy/Perirad Surgery



EFFECTIVE DATE: 01/01/2016 POLICY LAST UPDATED: 09/01/2016

INTERNAL POLICY DESCRIPTION

Periradicular surgery is a term used to describe surgery to the root at the apex or along the root surface, e.g., apicoectomy, repair of a root perforation or resorptive defect, exploratory curettage to look for root fractures, removal of extruded filling material or instruments, removal of broken root fragments, sealing of accessory canals, etc. This does not include retrograde filling material placement.

CODES:

- D3410 Apicoectomy-anterior
- D3421 Apicoectomy-bicuspid (first root)
- D3425 Apicoectomy-molar (first root)
- D3426 Apicoectomy-(each additional root)
- D3427 Periradicular surgery without apicoectomy
- D3432 Guided tissue regeneration, resorbable barrier, per site, in conjunction with periradicular
- surgery: Not covered and is considered member liability.

CRITERIA:

LIMITATIONS:

DOCUMENTATION:

FREQUENCY:

RELATIONSHIP TO OTHER CODES: (for payment purposes)

Retrograde filling is considered a separate procedure. Not allowed within 30 days following RCT treatment. A participating dentist may not bill a member.

PER ADA CDT 2018

DENTAL COVERAGE POLICY - Complete Dentures



EFFECTIVE DATE: 01/01/2016 POLICY LAST UPDATED: 09/01/2016

INTERNAL POLICY DESCRIPTION:

Benefits for complete dentures include adjustments, reline/rebase, or repairs for six months following delivery of the denture to the patient. Insertion date (delivered to the mouth) is considered the completion date for a partial denture and benefits are payable for that date of service (not impression date).

Specialized procedures - Specialized procedures are considered non-covered by Blue Cross Dental and the patient is responsible for payment. These services are to be performed with the consent of the patient **prior** to initiation of treatment. Documentation of the patient's acceptance of the treatment plan and payment responsibility is recommended.

CODES:

D5110 - Complete denture-maxillary D5120 - Complete denture-mandibular

CRITERIA: No review required.

LIMITATIONS:

DOCUMENTATION:

FREQUENCY:

Benefit once, per arch, in 5-year period. Additional dentures during the 5 year period are not covered and are considered member liability.

RELATIONSHIP TO OTHER CODES: (for payment purposes)

One removable partial denture, complete or immediate denture or replacement of all teeth and acrylic on a cast metal framework (D5670, D5671) is allowed per arch per five-year period

PER ADA CDT 2018

DENTAL COVERAGE POLICY- Coping



_ _ _ _ _ _ _ _ _ _ _ _ _ _ _

EFFECTIVE DATE: 03/21/2009 POLICY LAST UPDATED: 09/01/2016

INTERNAL POLICY DESCRIPTION:

Not a covered benefit; patient liable for payment.

CODES:

D2975 -Coping: Not covered and is considered member liability.

CRITERIA:

LIMITATIONS:

DOCUMENTATION:

FREQUENCY:

RELATIONSHIP TO OTHER CODES: (for payment purposes)

PER ADA CDT 2018

DENTAL COVERAGE POLICY - Core Buildups



EFFECTIVE DATE: 01/01/2016 POLICY LAST UPDATED: 09/01/2016

INTERNAL POLICY DESCRIPTION:

A core build-up provides a foundation upon which a crown will be fabricated. A tooth is deemed in need of a core build-up if it requires the replacement of missing tooth structure for the purpose of obtaining adequate resistance and retention for the crown. If the purpose of the restoration involves pulpal insulation, undercut elimination, cast bulk reduction, box formation or eliminating concave irregularities in the preparation, or for any other purposes other than obtaining adequate retention, the replacement of tooth structure should not be considered a core build-up.

CODES:

D2950 -Core buildup, including any pins

CRITERIA:

The Dentist Advisor will review for large restorations mesial-distal with substantial depth, or with little supporting tooth structure buccal-lingual, also validating the need for a core build-up. If a tooth has been fractured or decayed, leaving minimal tooth structure to adequately provide retention for crown placement, a core build-up is indicated.

LIMITATIONS:

Not covered for members under age 14 unless clinical rationale is provided and is considered member liability.

Not covered on primary teeth and is considered member liability.

DOCUMENTATION:

Pre-operative periapical xray and photo (if applicable and available)

FREQUENCY:

Replacement limited to once in 5 years Replacements within the 5 years are not covered and are considered member liability.

RELATIONSHIP TO OTHER CODES: (for payment purposes)

PER ADA CDT 2018

DENTAL COVERAGE POLICY – Crown Lengthening



EFFECTIVE DATE: 01/01/2016 POLICY LAST UPDATED: 11/14/2013

INTERNAL POLICY DESCRIPTION:

This procedure is employed to allow access to sound tooth structure for a restorative procedure or crown placement for adequate crown height and/or margins. Crown lengthening requires reflection of a flap and bone removal, and is performed in a healthy periodontal environment, (as opposed to osseous surgery, which is performed in the presence of periodontal disease.) Where there are adjacent teeth, the flap design may involve a larger surgical area.

CODES:

D4249-Clinical crown lengthening-hard tissue

CRITERIA:

Two or more on same date of service requires Dentist Advisor review.

LIMITATIONS:

DOCUMENTATION:

Pre-operative periapical xray

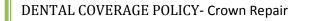
FREQUENCY:

Benefit once per tooth per lifetime Additional crown lengthening procedures on the same tooth are not covered and are considered member liability.

RELATIONSHIP TO OTHER CODES: (for payment purposes)

D4346 when performed within 6 months of D4355, D4910, D4341/D4342 or surgical periodontal procedures is considered integral. A participating dentist may not bill the member

PER ADA CDT 2018





EFFECTIVE DATE: 01/01/2016 POLICY LAST UPDATED: 09/01/2016

INTERNAL POLICY DESCRIPTION:

Crown repairs are subject to individual consideration by Dental Consultant review. The review requires adequate clinical documentation.

CODES:

D2980 -Crown repair necessitated by restorative material failure
D2981 - Inlay repair necessitated by restorative material failure
D2982- Onlay repair necessitated by restorative material failure
D2983 - Veneer repair necessitated by restorative material failure: Not covered and is considered member liability.

CRITERIA:

The allowance for a crown repair will be determined by considering the time, difficulty and materials used in the process to repair the crown.

LIMITATIONS:

DOCUMENTATION:

X-rays, treatment notes, detailed narrative, photo if available, copy of the lab charges (if applicable)

FREQUENCY:

Considered integral to the crown benefit if performed within 12 months of insertion by the same dentist/dental office. A participating dentist may not bill the member.

Thereafter, Repairs are limited to once in 36 months. Additional repairs are not covered and are considered member liability.

RELATIONSHIP TO OTHER CODES: (for payment purposes)

PER ADA CDT 2018

DENTAL COVERAGE POLICY - Crowns



EFFECTIVE DATE: 01/01/2016 POLICY LAST UPDATED: 09/01/2016

INTERNAL POLICY DESCRIPTION:

Blue Cross Dental recommends that the most conservative treatment should be attempted to restore a tooth. Crowns are covered when a tooth is decayed or fractured to the degree that an amalgam or composite filling is inadequate to restore the tooth's functionality. A tooth must have a sound endodontic and periodontal prognosis to be considered eligible for crown coverage.

Cementation/insertion date (delivered to the mouth) is considered the completion date for a crown and benefits are payable for that date of service (not prep date).

There is a five-year time limitation for replacement of a crown and/or other major restorative procedures. Study models and temporary crowns are considered part of the overall major restorative procedure. The benefit for a crown includes the preparation, impressions, insertion and post-operative care

Recementation of a crown, within 12 months of delivery of the crown, is considered part of the comprehensive procedure and the patient is not responsible for payment.

Generally, crowns are allowed only on permanent teeth. In the case of a retained deciduous tooth without a permanent successor, consideration for a crown is given if the tooth has sufficient periodontal support. Individual consideration review by the Dental Consultant is required in these cases. A crown may be contractually denied with the patient responsible for payment if the following conditions exist:

- Treatment to restore tooth structure that is lost due to attrition, erosion and/or abrasion (unless imminent pulpal danger)
- Placement of a crown on a "peg lateral" for cosmetic reasons (consideration if fractured/decayed per guidelines)
- Placement of a crown on a tooth for reasons deemed cosmetic in nature
- Crowns placed solely to increase vertical dimension, restore occlusion, or correct congenital defects

Specialized procedures - Specialized procedures are considered non-covered by Blue Cross Dental and the patient is responsible for payment. These services are to be performed with the consent of the patient **prior** to initiation of treatment. Documentation of the patient's acceptance of the treatment plan and payment responsibility is recommended. A porcelain labial margin (porcelain butt joint) is an example of a specialized restorative procedure.

CODES:

D2710 -Crown-resin-based composite (indirect)

D2712 -Crown-3/4 resin-based composite (indirect)

D2720 -Crown-resin with high noble metal

D2721 -Crown-resin with predominantly base metal

D2722 -Crown-resin with noble metal

D2740 -Crown-porcelain/ceramic substrate

D2750 -Crown-porcelain fused to high noble metal

- D2751 -Crown-porcelain fused to predominantly base metal
- D2752 -Crown-porcelain fused to noble metal
- D2780 -Crown-3/4 cast high noble metal
- D2781 -Crown-3/4 cast predominantly base metal
- D2782 -Crown-3/4 cast noble metal
- D2783 -Crown-3/4 porcelain/ceramic
- D2790 -Crown-full cast high noble metal
- D2791-Crown-full cast predominantly base metal
- D2792 -Crown-full cast noble metal
- D2794 -Crown-titanium

CRITERIA:

Dentist Advisor Review

Specific criteria for crown treatment includes:

- Any large existing restorations must involve at least 50% of the tooth structure
- Additional surface exhibits large area of decay
- Cuspal fracture/incisal fracture (of at least 50% of incisal angle)
- Extensive recurrent decay
- Posterior teeth existing restoration of at least three surfaces, leaving thin walls on other surfaces
- Anterior teeth existing restoration of at least two surfaces or with proximity to the pulp
- Radiographic evidence of a poor endodontic prognosis will result in the denial of major restorative procedures (patient responsible for payment)
- If there is inadequate bone support (approximately 2/3's or more loss at site) demonstrated in the x-ray(s), the treatment site will be considered at risk for a long-term periodontal prognosis and denied (patient responsible for payment) for major restorative procedures. Adequate bone support is evaluated based upon the following:
- pocket depths
- mobility
- bone density
- vertical and/or horizontal bone loss
- length and condition of the roots
- furcation involvement
- on-going treatment by a periodontist
- age of patient

Craze lines do not qualify as a "crack" in a tooth.

<u>Cerec crowns are considered a covered benefit and should be reported using code D2740 and indicated</u> on the submission (notation at bottom) as "Cerec".

LIMITATIONS:

Not covered for members under age 14 (unless clinical rationale is provided) and is considered member liability.

DOCUMENTATION:

Pre-operative periapical x-ray or if tooth is endodontically treated, a post-operative endo periapical x-ray showing all apices, detailed narrative (if applicable)

FREQUENCY:

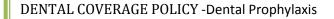
One onlay **OR** crown per tooth in a five-year period. Replacements within the 5 years are not covered and are considered member liability.

RELATIONSHIP TO OTHER CODES: (for payment purposes)

Study models and temporary crowns are considered integral to the crown. A participating dentist may not bill the member.

Recementation of a crown, within 12months of delivery of the crown, is considered integral to the crown procedure. A participating dentist may not bill the member.

PER ADA CDT 2018





EFFECTIVE DATE: 1/1/2016 POLICY LAST UPDATED: 09/01/2016

INTERNAL POLICY DESCRIPTION:

Most groups cover two (2) dental prophylaxis per member in a calendar year. There is no special consideration for "difficult" prophylaxis.

CODES:

D1110 -Prophylaxis - adult (age 13 or older are eligible for this code) D1120 -Prophylaxis - child (no upper age limit)

CRITERIA: LIMITATIONS:

DOCUMENTATION:

FREQUENCY:

Two (2) cleanings per member per calendar year. D4346 is considered part of the routine prophylaxis limitation; the combination of routine prophylaxis and D4346 can not exceed the prophylaxis calendar year limitation.

RELATIONSHIP TO OTHER CODES: (for payment purposes)

Considered integral when performed on the same day, by the same dentist, as two or more limited sites, or one or more quadrants of scaling and root planing.

PER ADA CDT 2018

DENTAL COVERAGE POLICY - Denture Rebase and Reline



EFFECTIVE DATE: 01/01/2016 POLICY LAST UPDATED: 09/01/2016

INTERNAL POLICY DESCRIPTION:

A rebase or reline to a complete or partial denture, performed within six months of delivery of the denture (exception: allowed for immediate denture D5130; D5140), is considered part of the initial fee for the denture and a participating dentist may not charge the member.

CODES:

Denture Rebase Procedures

- D5710 Rebase complete maxillary denture
- D5711 Rebase complete mandibular denture
- D5720 Rebase maxillary partial denture
- D5721 Rebase mandibular partial denture

Denture Reline Procedures

- D5730 Reline complete maxillary denture (chairside)
- D5731 Reline complete mandibular denture (chairside)
- D5740 Reline maxillary partial denture (chairside)
- D5741 Reline mandibular partial denture (chairside)
- D5750 Reline complete maxillary denture (laboratory)
- D5751 Reline complete mandibular denture (laboratory)
- D5760 Reline maxillary partial denture (laboratory)
- D5761 Reline mandibular partial denture (laboratory)

LIMITATIONS:

DOCUMENTATION:

FREQUENCY:

Benefit for rebase or reline: once in a 36 month period, per arch. Additional rebase or reline procedures within the 36 month period are not covered and are considered member liability.

RELATIONSHIP TO OTHER CODES: (for payment purposes)

PER ADA CDT 2018

DENTAL COVERAGE POLICY - Distal or Proximal Wedge Procedure



EFFECTIVE DATE: 01/01/2016 POLICY LAST UPDATED: 09/01/2016

INTERNAL POLICY DESCRIPTION:

This procedure is performed in an edentulous area adjacent to a periodontally involved tooth. Gingival incisions are utilized to allow removal of a tissue wedge to gain access and correct the underlying osseous defect and to permit close flap adaptation.

CODES:

D4274- Distal or proximal wedge procedure (when not performed in conjunction with surgical procedures in the same anatomical area)

CRITERIA: No review required.

LIMITATIONS:

DOCUMENTATION:

FREQUENCY:

Once per site per 36 months. When performed more than once per 36 months, distal wedge procedures (same site) are not covered and are considered member liability.

RELATIONSHIP TO OTHER CODES: (for payment purposes)

Distal wedge procedure is considered integral if performed on same day, same dentist as other periodontal treatment. A participating dentist may not bill the member. D4346 when performed within 6 months of D4355, D4910, D4341/D4342 or surgical periodontal procedures is considered integral. A participating dentist may not bill the member

PER ADA CDT 2018

DENTAL COVERAGE POLICY-Drugs



EFFECTIVE DATE: 09/17/2009 POLICY LAST UPDATED: 09/01/2016

INTERNAL POLICY DESCRIPTION

Coverage does not include drugs as dental benefits.

CODES:

D9610 - Therapeutic parenteral drug, single administration: Not covered and is considered member liability.

D9612 - Therapeutic parenteral drugs, two or more administrations, different medications: Not covered and is considered member liability.

D9630 - Other drugs and/or medicaments, by report: Not covered and is considered member liability.

CRITERIA:

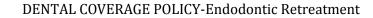
LIMITATIONS: N/A

FREQUENCY: N/A

DOCUMENTATON: N/A

RELATIONSHIP TO OTHER CODES: (for payment purposes)

PER ADA CDT 2018





EFFECTIVE DATE: 01/01/2016 POLICY LAST UPDATED: 09/01/2016

INTERNAL POLICY DESCRIPTION

Retreatment of a root canal, when performed by the same dentist as the original treatment, is considered integral to the original root canal for up to 12 months. A participating dentist may not bill the member.

CODES:

D3346 - Retreatment of previous root canal therapy - anterior D3347 - Retreatment of previous root canal therapy - bicuspid D3348 - Retreatment of previous root canal therapy – molar

CRITERIA:

Dentist Advisor Review required only when provided within 30 days prior to an extraction.

LIMITATIONS:

Once per tooth per lifetime.

DOCUMENTATION: Pre-operative, post-operative periapical xrays and narrative

FREQUENCY:

Benefits for retreatment of a root canal by a different dentist (than performed the original endodontic treatment) are allowed.

Retreatment by the same dentist (that performed the original root canal) is considered integral to the initial RCT if performed within 12months. A participating dentist may not bill the member.

RELATIONSHIP TO OTHER CODES: (for payment purposes)

Exams, palliative treatment, pulp tests, apical curettage, x-rays (related to root canal retreatment), local anesthetic are considered integral to the treatment. A participating dentist may not bill the member. Post removal (D2955) is considered integral to endodontic retreatment if performed on same day, by same dentist. A participating dentist may not bill the member.

PER ADA CDT 2018

DENTAL COVERAGE POLICY-Endodontics on Primary Teeth



EFFECTIVE DATE: 01/01/2016 POLICY LAST UPDATED: 09/01/2016

INTERNAL POLICY DESCRIPTION

Blue Cross Dental covers endodontic treatment on permanent teeth only. Therefore, root canal therapy on primary teeth is not a covered benefit and is considered member liability.

Exception: If a primary tooth is in need of a root canal and there is no permanent successor to the primary tooth, consideration for benefits will be made. The Dentist Advisor will review these exceptions.

CODES:

D3230 - Pulpal therapy (resorbable filling)-anterior, primary tooth (excluding final restoration): Not covered and is considered member liability.

D3240 - Pulpal therapy (resorbable filling)-posterior, primary tooth (excluding final restoration): Not covered and is considered member liability.

CRITERIA:

If a primary tooth is in need of a root canal and there is no permanent successor to the primary tooth, consideration for benefits will be made. The Dentist Advisor will review these exceptions.

LIMITATIONS:

DOCUMENTATION: Preoperative periapical xray

FREQUENCY:

Once per tooth per lifetime when there is no permanent tooth to replace the primary tooth.

RELATIONSHIP TO OTHER CODES: (for payment purposes)

PER ADA CDT 2018

DENTAL COVERAGE POLICY- Extractions



EFFECTIVE DATE: 01/01/2016 POLICY LAST UPDATED: 09/01/2016

INTERNAL POLICY DESCRIPTION:

Extractions include local anesthesia, suturing if needed, and routine post-operative care. If an attempt to extract a tooth fails, it is not considered a completed procedure and should not be submitted for benefits. The entire tooth and roots must be extracted to be considered for benefits.

CODES:

D7111 - Extraction, coronal remnants-deciduous tooth D7140 - Extraction, erupted tooth or exposed root (elevation and/or forceps removal)

CRITERIA:

No review required.

LIMITATIONS:

Some groups may have coverage for simple extractions (non-surgical) only. The coverage may/ may not apply an alternate benefit of a simple extraction allowance for surgical extractions-D7210 with the member liable for the difference in payment up to the dentist's charge for the surgical extraction.

DOCUMENTATION:

FREQUENCY:

RELATIONSHIP TO OTHER CODES: (for payment purposes)

D7111 is considered integral to extraction if reported by the same dentist who extracted the tooth. A participating dentist may not bill the member.

PER ADA CDT 2018

DENTAL COVERAGE POLICY- Fixed Partial Dentures



EFFECTIVE DATE: 01/01/2016 POLICY LAST UPDATED: 11/14/2014

INTERNAL POLICY DESCRIPTION

No replacement of teeth beyond the normal complement if allowed. Benefits for a fixed bridge are applicable in one calendar year, and individual units of the bridge may not be applied to multiple calendar years. Benefits are payable upon insertion/delivery of the fixed bridge.

CODES:

Fixed Partial Denture Pontics D6205-Pontic-indirect resin based composite- (Not be used as a temporary or provisional prosthesis) D6210-Pontic-cast high noble metal D6211-Pontic-cast predominantly base metal D6212-Pontic-cast noble metal D6214-Pontic-titanium D6240-Pontic-porcelain fused to high noble metal D6241-Pontic-porcelain fused to predominantly base metal D6242-Pontic-porcelain fused to noble metal D6245-Pontic-porcelain fused to noble metal D6250-Pontic-resin with high noble metal D6250-Pontic-resin with high noble metal D6251-Pontic-resin with predominantly base metal D6252-Pontic-resin with predominantly base metal D6253-Provisional pontic-further treatment or completion of diagnosis necessary prior to final impression: Not covered and are considered member liability.

Fixed Partial Denture Retainers - Inlays/Onlays

D6545-Retainer-cast metal for resin bonded fixed prosthesis D6548-Retainer-porcelain/ceramic for resin bonded fixed prosthesis D6549- Resin retainer- for resin bonded fixed prosthesis D6600-Inlay-porcelain/ceramic, two surfaces D6601-Inlay-porcelain/ceramic, three or more surfaces D6602-Inlay-cast high noble metal, two surfaces D6603-Inlay-porcelain/ceramic, three or more surfaces D6604-Inlay-cast predominantly base metal, two surfaces D6605-Inlay-cast predominantly base metal, three or more surfaces D6606-Inlay-cast predominantly base metal, three or more surfaces D6606-Inlay-cast noble metal, two surfaces D6607-Inlay-cast noble metal, three or more surfaces D6607-Inlay-cast noble metal, three or more surfaces D6607-Inlay-cast noble metal, three or more surfaces D6624-Inlay-titanium: *Porcelain/ceramic onlays are given an alternate benefit of an amalgam or metallic onlay, determined by the Dentist Advisor review based on criteria for full crown coverage. Patient is responsible for difference in payment up to dentist's charge.* D6608-Onlay-porcelain/ceramic, two surfaces D6609-Onlay-porcelain/ceramic, three or more surfaces D6610-Onlay-cast high noble metal, two surfaces D6611-Onlay-cast high noble metal, three or more surfaces D6612-Onlay-cast predominantly base metal, two surfaces D6613-Onlay-cast predominantly base metal, three or more surfaces D6614-Onlay-cast noble metal, two surfaces D6615-Onlay-cast noble metal, three or more surfaces D6615-Onlay-cast noble metal, three or more surfaces D6634-Onlay-titanium

Fixed Partial Denture Retainers-Crowns

D6710-Crown-indirect resin based composite (not to be used as a temporary or provisional prosthesis) D6720-Crown-resin with high noble metal D6721-Crown-resin with predominantly base metal D6722-Crown-resin with noble metal D6740-Crown-porcelain/ceramic D6750-Crown-porcelain fused to high noble metal D6751-Crown-porcelain fused to predominantly base metal D6752-Crown-porcelain fused to noble metal D6780-Crown-3/4 cast high noble metal D6781-Crown-3/4 cast predominantly base metal D6782-Crown-3/4 cast noble metal D6783-Crown-3/4 porcelain/ceramic D6790-Crown-full cast high noble metal D6791-Crown-full cast predominantly base metal D6792-Crown-full cast noble metal D6793-Provisional retainer crown-further treatment or completion of diagnosis necessary prior to final impression: Not covered and is considered member liability. D6794-Crown-titanium

CRITERIA:

Dentist Advisor Review

The need for pontics will be evaluated based on the amount of space between the abutment teeth, and the number of natural teeth being replaced.

Pontics are not benefitted when replacing teeth beyond the normal complement. Extra pontics are not covered and are considered member liability.

In the case where an abutment tooth does not appear to provide adequate support for the bridge in terms of crown/root ratio, the Dentist Advisor may deny the entire bridge. Double abutments may be considered upon Dentist Advisor review.

LIMITATIONS:

Not covered for members under age 14 unless clinical rationale is provided and are considered member liability.

DOCUMENTATION:

Preoperative periapical X-rays of the entire treatment site (all teeth in the treatment plan) or if abutment tooth is endodontically treated, a post-operative endo periapical x-ray showing all apices.

If there are special circumstances related to the treatment, a detailed narrative is recommended.

FREQUENCY:

One per site 60 months.

A bridge placed in the same treatment area within the 5 years will not be covered and is considered member liability.

RELATIONSHIP TO OTHER CODES: (for payment purposes)

PER ADA CDT 2018

DENTAL COVERAGE POLICY – Fixed Partial Denture Sectioning



EFFECTIVE DATE: 01/01/2016 POLICY LAST UPDATED: 11/14/2013

INTERNAL POLICY DESCRIPTION:

Fixed partial denture sectioning involves the separation of one or more of the connections between bridge abutments and/or pontics, while a portion of the bridge is to remain intact. The remaining portion is to be serviceable and functional following the sectioning of the bridge. This procedure includes all recontouring and polishing of the remaining bridge units.

CODES:

D9120 -Fixed partial denture sectioning: Not covered and is considered member liability.

CRITERIA:

LIMITATIONS:

DOCUMENTATION:

FREQUENCY:

RELATIONSHIP TO OTHER CODES: (for payment purposes)

PER ADA CDT 2018

DENTAL COVERAGE POLICY- Frenulectomy



EFFECTIVE DATE: 01/01/2016 POLICY LAST UPDATED: 09/01/2016

INTERNAL POLICY DESCRIPTION:

CODES:

D7960 - Frenulectomy (also known as a frenectomy or frenotomy D7963 – Frenuloplasty

CRITERIA: No review required

LIMITATIONS:

DOCUMENTATION:

FREQUENCY:

RELATIONSHIP TO OTHER CODES: (for payment purposes)

Frenulectomy and frenuloplasty are integral to each other. A participating dentist may not bill the member.

If performed on same day, same dentist as endodontic, oral surgery and/or periodontal surgery, it is considered integral to the greater procedure. A participating dentist may not bill the member.

PER ADA CDT 2018

DENTAL COVERAGE POLICY -Full Mouth Debridement



EFFECTIVE DATE: 01/01/2016 POLICY LAST UPDATED: 01/01/2018

INTERNAL POLICY DESCRIPTION:

CODES:

D4355 - Full mouth debridement to enable comprehensive evaluation and diagnosis

CRITERIA:

LIMITATIONS:

DOCUMENTATION:

FREQUENCY:

Once per lifetime

If additional debridement is performed (outside of the below exceptions), it is not covered and is considered member liability.

RELATIONSHIP TO OTHER CODES: (for payment purposes)

Denied as integral if performed on same day, same dentist as prophylaxis (D1110) or scaling and root planing (D4341/D4342). A participating dentist may not bill the member.

D4346 when performed within 6 months of D4355, D4910, D4341/D4342 or surgical periodontal procedures is considered integral. A participating dentist may not bill the member

Payment will not be made if reported on same day, same dentist as periodontal maintenance or within 12 months FOLLOWING routine prophylaxis, periodontal maintenance or scaling and root planing as this is inappropriate treatment sequence. A participating dentist may not bill the member.

PER ADA CDT 2018

DENTAL COVERAGE POLICY – Gingival Flap Procedure



EFFECTIVE DATE: 01/01/2016 POLICY LAST UPDATED: 01/01/2018

INTERNAL POLICY DESCRIPTION:

A soft tissue flap is reflected or resected to allow debridement of the root surface and the removal of granulation tissue. Osseous recontouring is not accomplished in conjunction with this procedure. May include open flap curettage, reverse bevel flap surgery, modified Kirkland flap procedure, and modified Widman surgery. This procedure is performed in the presence of moderate to deep probing depths, loss of attachment, need to maintain esthetics, need for increased access to the root surface and alveolar bone, or to determine the presence of a cracked tooth, fractured root, or external root resorption. Other procedure may be required concurrent to D4240/D4241 and should be reported separately using their own unique codes.

CODES:

D4240-Gingival flap procedure, including root planing-four or more contiguous teeth or tooth bounded spaces per quadrant

D4241-Gingival flap procedure, including root planing-one to three contiguous teeth or tooth bounded spaces per quadrant

CRITERIA:

Dentist Advisor review required.

LIMITATIONS:

Limited to once per 36 months per mouth area. Additional periodontal procedure(s) performed (same site) within the 36 months, are not covered and are considered member liability.

DOCUMENTATION:

Pre-treatment radiographs Periodontal charting More than two quadrants provided on the same date require an explanation as to why services were provided on the same date.

FREQUENCY:

If submitted by the same dentist on the same date of service in the same mouth area as extractions, periodontal surgery (except soft tissue grafts), , and oral surgery procedures, this procedure will be considered integral to the more comprehensive procedure. A participating dentist may not bill the member.

Not covered within 36 months following gingival flap, surgical procedures or scaling and root planing in the same mouth area and is considered member liability.

D4346 when performed within 6 months of D4355, D4910, D4341/D4342 or surgical periodontal procedures is considered integral. A participating dentist may not bill the member

RELATIONSHIP TO OTHER CODES: (for payment purposes)

PER ADA CDT 2018

DENTAL COVERAGE POLICY- Gingivectomies



EFFECTIVE DATE: 01/01/2016 POLICY LAST UPDATED: 09/01/2016

INTERNAL POLICY DESCRIPTION:

Gingivectomy involves the excision of gingiva by an internal or external bevel or laser therapy. This procedure will assist in the elimination of suprabony pockets, and/or allow access for the placement of restorations. In cases of gingival enlargement, a gingivectomy may be performed to restore normal architecture to the soft tissues and may also be referred to as "gingivoplasty".

A gingivectomy is performed when there is evidence of gingival hyperplasia and/or diseased soft tissue conditions which require excision to restore the health of the tissue or access to sound tooth structure. Both gingivectomy and gingivoplasty procedures are surgical procedures and are usually performed in the early stages of periodontal disease to prevent progression to more serious periodontal conditions.

CODES:

D4210 -Gingivectomy or gingivoplasty-four or more contiguous teeth or tooth bounded tooth spaces per quadrant

D4211 -Gingivectomy or gingivoplasty-one to three contiguous teeth or tooth bounded tooth spaces per quadrant

D4212 - Gingivectomy or gingivoplasty to allow access for restorative procedure, per tooth: Considered integral to the restorative procedure. A participating dentist may not bill the member.

CRITERIA:

D4210, D4211 - Requires Dentist Advisor review

LIMITATIONS:

DOCUMENTATION:

Periapical xray Periodontal charting Detailed clinical narrative including diagnosis

FREQUENCY:

One treatment per site/area in a 36-month period

If additional periodontal procedure(s) are performed (same site) within the 36 months, the gingivectomy is not covered and is considered member liability.

RELATIONSHIP TO OTHER CODES: (for payment purposes)

If performed in the same treatment area, on the same date of service as periodontal scaling and root planing, osseous surgery or flap surgery, the gingivectomy is considered integral to the more comprehensive procedure A participating dentist may not bill the member.

A gingivectomy is not benefitted at the same treatment site as a crown lengthening procedure. If a restoration (filling, crown, etc.) is performed at the same treatment site, on the same date of service as D4211, no separate benefit is allowed. A participating dentist may not bill the member.

PER ADA CDT 2018

DENTAL COVERAGE POLICY – Gold Foil Restorations and Inlays



EFFECTIVE DATE: 01/01/2016 POLICY LAST UPDATED: 11/14/2013

INTERNAL POLICY DESCRIPTION:

Gold foil restorations and inlays are considered alternative restorations. Gold foil restorations are not covered and are considered member liability. Metallic and composite inlays are restorations that may be composed of precious metals, semi-precious metals, non-precious metals, or composite materials. These restorations are not a covered benefit, however, the allowance for the corresponding amalgam restoration (same tooth surfaces) is made for this restoration, with the patient responsible for payment of the difference of reimbursement up to the dentist's charge for the inlay.

These services should be performed with the consent of the patient **prior** to the initiation of treatment. Documentation of the patient's acceptance of the treatment plan and payment responsibility is recommended.

CODES:

D2410 -Gold foil-one surface: Not covered and is considered member liability.

D2420 -Gold foil-two surface: Not covered and is considered member liability.

D2430 -Gold foil-three surface: Not covered and is considered member liability.

D2510 -Inlay-metallic-one surface

D2520 -Inlay-metallic-two surfaces

D2530 -Inlay-metallic-three or more surfaces

D2610 -Inlay-porcelain/ceramic-one surface

D2620 -Inlay-porcelain/ceramic-two surfaces

D2630 -Inlay-porcelain/ceramic-three or more surfaces

D2650 -Inlay-resin-based composite-one surface

D2651 -Inlay-resin-based composite-two surfaces

D2652 -Inlay-resin-based composite-three or more surface

CRITERIA:

No review required

LIMITATIONS: DOCUMENTATION: FREQUENCY:

RELATIONSHIP TO OTHER CODES: (for payment purposes)

PER ADA CDT 2018

DENTAL COVERAGE POLICY- Guided Tissue Regeneration



EFFECTIVE DATE: 01/01/2016 POLICY LAST UPDATED: 01/01/2018

INTERNAL POLICY DESCRIPTION:

A membrane is placed over the root surfaces or defect area following surgical exposure and debridement. The mucoperiosteal flaps are then adapted over the

membrane and sutured. The membrane is placed to exclude epithelium and gingival connective tissue from the healing wound. This procedure may require subsequent surgical procedures to correct the gingival contours. Guided tissue regeneration may also be carried out in conjunction with bone replacement grafts or to correct deformities resulting from inadequate faciolingual bone width in an edentulous area. When guided tissue regeneration is used in association with a tooth, each site on a specific tooth should be reported separately. Other, separate procedures, may be required concurrent to D4266/D4267 and should be reported using their own unique codes.

CODES:

D4266 - Guided tissue regeneration - resorbable barrier, per site: This procedure does not include flap entry and closure, or when indicated, wound debridement, osseous contouring, bone replacement grafts, and placement of biologic materials to aid in osseous regeneration. This procedure can be used for periodontal and peri-implant defects.

D4267 - Guided tissue regeneration - nonresorbable barrier, per site: This procedure does not include flap entry and closure, or when indicated, wound debridement, osseous contouring, bone replacement grafts, and placement of biologic materials to aid in osseous regeneration. This procedure can be used for periodontal and peri-implant defects.

CRITERIA:

Covered to treat specific periodontal defects.

LIMITATIONS:

DOCUMENTATION:

Current pre operative radiographs Periodontal charting Detailed narrative.

FREQUENCY:

Allow once per site per lifetime. Additional GTR performed in the same site is not covered and considered member liability.

RELATIONSHIP TO OTHER CODES: (for payment purposes)

Not covered in conjunction with extraction, cyst removal, apicoectomy or implants and is considered member liability

Not covered when provided in conjunction with a soft tissue graft for root coverage and is considered member liability.

Guided tissue regeneration provided in conjunction with peri-radicular surgery should be reported under D3432.

D4346 when performed within 6 months of D4355, D4910, D4341/D4342 or surgical periodontal procedures is considered integral. A participating dentist may not bill the member.

PER ADA CDT 2018

DENTAL COVERAGE POLICY-Hemisection



EFFECTIVE DATE: 03/23/2009 POLICY LAST UPDATED: 09/01/2016

INTERNAL POLICY DESCRIPTION

Hemisection involves the separation of a multi-rooted tooth into separate sections containing the root and overlying portion of the crown. It may include the removal of one or more of those sections. Replacement of the missing section of the tooth with a crown or pontic is not a covered benefit and is considered member liability.

CODES:

D3920-Hemisection (including any root removal), not including root canal therapy

CRITERIA:

Dentist Advisor Review

The Dentist Advisor evaluates the treatment site to determine if the remaining tooth structure has a sound periodontal prognosis, and generally a good long-term prognosis.

LIMITATIONS:

DOCUMENTATION:

Predetermination: Pre-operative periapical xray. Claim for services: Pre-operative and post-operative periapical xray.

FREQUENCY:

RELATIONSHIP TO OTHER CODES: (for payment purposes)

A root amputation performed on the same day/same tooth by the same dentist as a hemisection is considered integral. A participating dentist may not bill the member.

PER ADA CDT 2018

DENTAL COVERAGE POLICY - Immediate Dentures



EFFECTIVE DATE: 01/01/2016 POLICY LAST UPDATED: 11/14/2013

INTERNAL POLICY DESCRIPTION:

For immediate dentures, benefits for one laboratory reline is allowed within six months of insertion of the denture.

Insertion date (delivered to the mouth) is considered the completion date for a partial denture and benefits are payable for that date of service (not impression date).

Specialized procedures - Specialized procedures are considered non-covered by Blue Cross Dental and the patient is responsible for payment. These services are to be performed with the consent of the patient <u>prior</u> to initiation of treatment. Documentation of the patient's acceptance of the treatment plan and payment responsibility is recommended.

CODES:

D5130 - Immediate denture-maxillary D5140 - Immediate denture-mandibular

CRITERIA: No review required.

LIMITATIONS:

DOCUMENTATION:

FREQUENCY:

Once per arch in a 5-year period. Additional dentures within the 5-year period are not covered and are considered member liability.

RELATIONSHIP TO OTHER CODES: (for payment purposes)

One removable partial denture, complete or immediate denture or replacement of all teeth and acrylic on a cast metal framework (D5670, D5671) is allowed per arch per five-year period

PER ADA CDT 2018

DENTAL COVERAGE POLICY- Implant Services



EFFECTIVE DATE: 01/01/2016 POLICY LAST UPDATED: 01/01/2018

INTERNAL POLICY DESCRIPTION:

Implant services are not a covered benefit unless specified in the group contract. If a group purchases an Implant Rider, there is a \$3,500 lifetime maximum benefit for implant services. Coverage is at 50% and all implant services are subject to Dentist Advisor review for all dentists.

See also Single Tooth Implant policy.

The listed procedure codes are covered if there is an implant rider: **CODES**:

D6010-Surgical placement of implant body: endosteal implant

D6011 - Second stage implant surgery

D6012 - Surgical placement of interim implant body for transitional prosthesis: endosteal implant

D6013 - Surgical placement: mini implant

D6040 - Surgical placement: eposteal implant

D6050 - Surgical placement: transosteal implant

D6051- Interim abutment

D6052 - Semi-precision attachment abutment

D6055 - Connecting bar – implant supported or abutment supported Utilized to stabilize and anchor a prosthesis.

D6056- Prefabricated abutment-includes modification and placement

D6057- Custom fabricated abutment-includes placement

D6068-Abutment supported retainer for porcelain/ceramic FPD

D6069-Abutment supported retainer for porcelain fused to metal FPD (high noble metal)

D6070-Abutment supported retainer for porcelain fused to metal FPD (predominantly base metal)

D6071-Abutment supported retainer for porcelain fused to metal FPD (noble metal)

D6072-Abutment supported retainer for cast metal FPD (high noble metal)

D6073-Abutment supported retainer for cast metal FPD (predominantly base metal)

D6074-Abutment supported retainer for cast metal FPD (noble metal)

D6075 - Implant supported retainer for ceramic FPD

D6076 - Implant supported retainer for porcelain fused to metal FPD (titanium, titanium alloy or high noble metal)

D6077 - Implant supported retainer for cast metal FPD (titanium, titanium alloy or high noble metal)

D6080 - Implant maintenance procedures, when prostheses are removed and reinserted, including cleansing of prosthesis and abutments

D6090 - Repair implant supported prosthesis, by report

D6091 - Replacement of semi-precision attachment (male or female component) of implant/abutment supported prosthesis, per attachment

D6096 – Remove broken implant retaining screw

D6100-Implant removal, by report

D6101 - Debridement of periimplant defect and surface cleaning of exposed implant surfaces, including flap entry and closure

D6102 - Debridement and osseous contouring of periimplant defect; includes surface cleaning of exposed implant surfaces and flap entry and closure

D6103 - Bone graft for repair of periimplant defect- not including entry and closure or, when indicated, placement of a barrier membrane or biologic materials to aid in osseous regeneration

D6104 - Bone graft at time of implant placement

D6110-Implant/abutment supported removable denture for edentulous arch-maxillary

D6111-Implant/abutment supported removable denture for edentulous arch-mandibular

D6112-Implant/abutment supported removable denture for partially edentulous arch-maxillary

D6113-Implant/abutment supported removable denture for partially edentulous arch-mandibular

D6114 -Implant/abutment supported fixed denture for edentulous arch-maxillary

D6115 -Implant/abutment supported fixed denture for edentulous arch-mandibular

D6116 -Implant/abutment supported fixed denture for partially edentulous arch-maxillary

D6117 -Implant/abutment supported fixed denture for partially edentulous arch-maxillary

D6190 - Radiographic/surgical implant index, by report

D6194-Abutment supported retainer crown for FPD (titanium)

The below codes are always considered non-covered and are considered member liability:

D6081 - Scaling and debridement in the presence of inflammation or mucositis of a single implant, including cleaning of the implant surfaces, without flap entry and closure

D6085 - Provisional implant crown

D6095 – Repair implant abutment, by report

D6118 - Implant/abutment supported interim fixed denture for edentulous arch- mandibular

D6119 - Implant/abutment supported interim fixed denture for edentulous arch- maxillary

CRITERIA:

Successful implant placement to support/stabilize the prosthesis. The Dentist Advisor reviews removal of an implant on an individual consideration (IC) basis. Individual consideration is given for time, degree of difficulty and materials used to complete the procedure.

DOCUMENTATION:

Post-operative panorex or set of periapical X-rays

FREQUENCY:

Five-year limitation for replacement

There is a five-year limitation for replacement of the abutment supported retainers for fixed bridges. Replacement within the five years is not covered and is considered member liability.

LIMITATIONS:

RELATIONSHIP TO OTHER CODES: (for payment purposes)

If replacing an existing conventional prosthesis, allowance may be reduced if within the five-year limitation.

PER ADA CDT 2018

DENTAL COVERAGE POLICY-Incomplete Endodontic Therapy



EFFECTIVE DATE: 01/01/2016 POLICY LAST UPDATED: 09/01/2016

INTERNAL POLICY DESCRIPTION

Considerable time is necessary to determine diagnosis and/or provide initial treatment before the fracture makes the tooth unretainable. This procedure is not covered and is considered member liability.

CODES:

D3332 - Incomplete endodontic therapy; inoperable, unrestorable or fractured tooth: Not covered and is considered member liability.

CRITERIA:

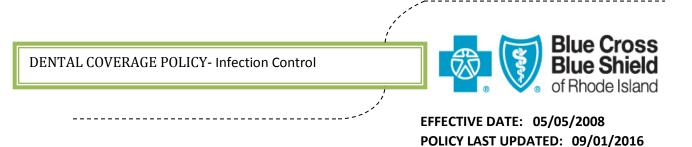
LIMITATIONS:

DOCUMENTATION:

FREQUENCY: N/A

RELATIONSHIP TO OTHER CODES: (for payment purposes)

PER ADA CDT 2018



INTERNAL POLICY DESCRIPTION:

Infection control includes, but is not limited to, the use of supplies and techniques i.e., surgical gloves, paper goods, instruments, disposables, sterilization procedures, etc., and the cost for these are considered integral in the reimbursement for dental services. A participating dentist may not bill the member.

CODES:

D9999 -Unspecified adjunctive procedure, by report (may be submitted under other D x999 codes)

CRITERIA:

LIMITATIONS: Considered integral to comprehensive procedure(s). A participating dentist may not bill the member.

DOCUMENTATION:

FREQUENCY:

RELATIONSHIP TO OTHER CODES: (for payment purposes)

PER ADA CDT 2018

DENTAL COVERAGE POLICY - Interim Prosthesis



EFFECTIVE DATE: 10/15/2009 POLICY LAST UPDATED: 09/01/2016

INTERNAL POLICY DESCRIPTION:

Interim prostheses are not a covered benefit and are considered member liability.

CODES:

D5810 - Interim complete denture (maxillary): Not covered and is considered member liability. D5811 - Interim complete denture (mandibular) : Not covered and is considered member liability. D5820 - Interim partial denture (maxillary) : Not covered and is considered member liability. D5821- Interim partial denture (mandibular) : Not covered and is considered member liability.

LIMITATIONS:

DOCUMENTATION:

FREQUENCY:

RELATIONSHIP TO OTHER CODES: (for payment purposes)

PER ADA CDT 2018

DENTAL COVERAGE POLICY-Internal Root Repair of Perf. Defects



EFFECTIVE DATE: 02/19/2009 POLICY LAST UPDATED: 09/01/2016

INTERNAL POLICY DESCRIPTION

Perforation repairs, (recalicification), is considered integral to the overall root canal treatment if the perforation occurred during the root canal treatment (iatrogenic occurrence), and is being performed by the same dentist. A participating dentist may not bill the member for integral procedures.

Treatment of a natural resorptive defect (due to natural resorption or decay), would be considered as a separate benefit. In these cases, the perforation repair is an attempt to allow the periodontal ligament to re-attach and allow bone healing in the area. (This is differential between perforation repair and apexification in an immature tooth that is an attempt to form an apical calcium bridge.)

CODES:

D3333 - Internal root repair of perforation defects

CRITERIA:

Dentist Advisor Review

I.C. review based on specific scenario (above), time, materials used and difficulty of treatment. **LIMITATIONS:**

DOCUMENTATION:

Pre-operative, post-operative periapical xrays and narrative

FREQUENCY:

N/A

RELATIONSHIP TO OTHER CODES: (for payment purposes)

May be considered integral to the overall endodontic treatment, per review. A participating dentist may not bill the member for integral procedures.

PER ADA CDT 2018

DENTAL COVERAGE POLICY – Labial Veneers



_ _ _ _ _ _ _ _ _ _ _ _ _ _ _

EFFECTIVE DATE: 01/01/2016 POLICY LAST UPDATED: 11/14/2013

INTERNAL POLICY DESCRIPTION:

Labial veneers are often performed for cosmetic purposes.

CODES:

D2960 -Labial veneer (resin laminate)-chairside: Not covered and is considered member liability. D2961 -Labial veneer (resin laminate)-laboratory: Not covered and is considered member liability. D2962 -Labial veneer (porcelain laminate)-laboratory: Not covered and is considered member liability.

CRITERIA:

LIMITATIONS:

DOCUMENTATION:

FREQUENCY:

RELATIONSHIP TO OTHER CODES: (for payment purposes)

PER ADA CDT 2018

DENTAL COVERAGE POLICY-Miscellaneous Services



EFFECTIVE DATE: 09/17/2009 POLICY LAST UPDATED: 01/01/2018

INTERNAL POLICY DESCRIPTION

CODES:

D9910 - Application of desensitizing medicament: Not covered and is considered member liability. D9911 - Application of desensitizing resin for cervical and/or root surface, per tooth: Not covered and is considered member liability.

D9920 - Behavior management, by report: Not covered and is considered member liability.

D9930 - Treatment of complications (post-surgical)-unusual circumstances, by report: Not covered and is considered member liability.

D9932 - Cleaning and inspection of removable complete denture, maxillary: Considered integral to the examination. A participating dentist may not bill the member.

D9933 - Cleaning and inspection of removable complete denture, mandibular: Considered integral to the examination. A participating dentist may not bill the member.

D9934 - Cleaning and inspection of removable partial denture, maxillary: Considered integral to the examination. A participating dentist may not bill the member.

D9935 - Cleaning and inspection of removable partial denture, mandibular: Considered integral to the examination. A participating dentist may not bill the member.

D9941 - Fabrication of athletic mouthguard: Not covered and is considered member liability.

D9942 - Repair and/or reline of occlusal guard: Not covered and is considered member liability.

D9950 - Occlusion analysis-mounted case: Not covered and is considered member liability.

D9951 - Occlusal adjustment-limited: Not covered and is considered member liability.

D9952 - Occlusal adjustment-complete: Not covered and is considered member liability.

D9970 - Enamel microabrasion: Not covered and is considered member liability.

D9971 - Odontoplasty 1-2 teeth; includes removal of enamel projections: Not covered and is considered member liability.

D9972 - External bleaching-per arch-performed in office: Not covered and is considered member liability.

D9973 - External bleaching-per tooth: Not covered and is considered member liability.

D9974 - Internal bleaching-per tooth: Not covered and is considered member liability.

D9975 - External bleaching for home application, per arch; includes materials and fabrication of custom trays: Not covered and is considered member liability.

D9985 - Sales tax: Not covered and is considered member liability.

D9986 - Missed appointment: Not covered and is considered member liability.

D9987 – Cancelled appointment- Not covered and is considered member liability.

D9991- Dental case management - addressing appointment compliance barriers- Not covered and is considered member liability.

D9992- Dental case management - care coordination- Not covered and is considered member liability. D9993- Dental case management - motivational interviewing- Not covered and is considered member liability.

D9994- Dental case management - patient education to improve oral health literacy- Not covered and is considered member liability.

D9995 – Teledentistry- synchronous; real time encounter- Not covered and is considered member liability.

D9996 – Teledentistry – asynchronous; information stored and forwarded to another dentist for subsequent review- Not covered and is considered member liability.

CRITERIA:

LIMITATIONS: N/A

FREQUENCY: N/A

DOCUMENTATON: N/A

RELATIONSHIP TO OTHER CODES: (for payment purposes)

PER ADA CDT 2018

DENTAL COVERAGE POLICY-Non Covered Endodontics



EFFECTIVE DATE: 03/23/2009 POLICY LAST UPDATED: 09/01/2016

INTERNAL POLICY DESCRIPTION

Procedures listed are non-covered and are considered member liability. **CODES:**

D3428 - Bone graft in conjunction with periradicular surgery - per tooth, single site: Not covered and is considered member liability.

D3429 - Bone graft in conjunction with periradicular surgery - each additional contiguous tooth in same surgical site: Not covered and is considered member liability.

D3431 - Biologic materials to aid in soft and osseous tissue regeneration in conjunction with periradicular surgery: Not covered and is considered member liability.

D3460 - Endodontic endosseous implant: Not covered and is considered member liability.

D3470 - Intentional reimplantation (including necessary splinting): Not covered and is considered member liability.

D3910 - Surgical procedure for isolation of tooth with rubber dam: Not covered and is considered member liability.

D3950 - Canal preparation and fitting of performed dowel or post: Not covered and is considered member liability.

CRITERIA:

LIMITATIONS:

DOCUMENTATION:

FREQUENCY:

RELATIONSHIP TO OTHER CODES: (for payment purposes)

PER ADA CDT 2018

DENTAL COVERAGE POLICY – Non-covered Maxillofacial Prosthetics



EFFECTIVE DATE: 09/16/2009 POLICY LAST UPDATED: 09/01/2016

INTERNAL POLICY DESCRIPTION:

Maxillofacial Prosthetics are non-covered dental benefits and are considered member liability..

CODES:

- D5911 Facial moulage (sectional)
- D5912 Facial moulage (complete)
- D5913 Nasal prosthesis
- D5914 Auricular prosthesis
- D5915 Orbital prosthesis
- D5916 Ocular prosthesis
- D5919 Facial prosthesis
- D5922 Nasal septal prosthesis
- D5923 Ocular prosthesis, interim
- D5924 Cranial prosthesis
- D5925 Facial augmentation implant prosthesis
- D5926 Nasal prosthesis, replacement
- D5927 Auricular prosthesis, replacement
- D5928 Orbital prosthesis, replacement
- D5929 Facial prosthesis, replacement
- D5931 Obturator prosthesis, surgical
- D5932 Obturator prosthesis, definitive
- D5933 Obturator prosthesis, modification
- D5934 Mandibular resection prosthesis with guide flange
- D5935 Mandibular resection prosthesis without guide flange
- D5936 Obturator prosthesis, interim
- D5937 Trismus appliance (not for TMD treatment)
- D5951 Feeding aid
- D5952 Speech aid prosthesis, pediatric
- D5953 Speech aid prosthesis, adult
- D5954 Palatal augmentation prosthesis
- D5955 Palatal lift prosthesis, definitive
- D5958 Palatal lift prosthesis, interim
- D5959 Palatal lift prosthesis, modification
- D5960 Speech aid prosthesis, modification
- D5982 Surgical stent
- D5983 Radiation carrier
- D5984 Radiation shield
- D5985 Radiation cone locator
- D5986 Fluoride gel carrier
- D5987 Commissure splint

D5988 - Surgical splint

D5991 - Vesiculobullous medicament carrier

D5992 - Adjust maxillofacial prosthetic appliance

D5993 - "Maintenance and cleaning of a maxillofacial prosthesis (extra or intraoral) other than required adjustments, by report" Maintenance and cleaning of a maxillofacial prosthesis.

D5994 - Periodontal medicament carrier with peripheral seal - laboratory processed.

CRITERIA:

LIMITATIONS:

DOCUMENTATION:

FREQUENCY:

RELATIONSHIP TO OTHER CODES: (for payment purposes)

PER ADA CDT 2018

DENTAL COVERAGE POLICY -Non-Covered Non-Surgical Perio



EFFECTIVE DATE: 01/01/2016 POLICY LAST UPDATED: 09/01/2016

INTERNAL POLICY DESCRIPTION:

CODES:

D4320 - Provisional splinting - intracoronal : This is an interim stabilization of mobile teeth. A variety of methods and appliances may be employed for this purpose. Identify the teeth involved: Not covered and is considered member liability.

D4321 - Provisional splinting – extracoronal: This is an interim stabilization of mobile teeth. A variety of methods and appliances may be employed for this purpose. Identify the teeth involved: Not covered and is considered member liability.

D4381 - Localized delivery of anitmicrobial agents via a controlled release vehicle into diseased crevicular tissue, per tooth, by report: Not covered and is considered member liability. (see below) D4921 - Gingival irrigation -per quadrant: Considered integral to greater procedures. A participating dentist may not bill the member.

CRITERIA:

LIMITATIONS:

DOCUMENTATION:

FREQUENCY:

RELATIONSHIP TO OTHER CODES: (for payment purposes)

D4921 considered integral to greater procedure. A participating dentist may not bill the member. D4381 is considered integral when reported with D7000-D7999. A participating dentist may not bill the member.

PER ADA CDT 2018

DENTAL COVERAGE POLICY - Osseous Grafting



EFFECTIVE DATE: 01/01/2016 POLICY LAST UPDATED: 01/01/2018

INTERNAL POLICY DESCRIPTION:

CODES:

D4263 - Bone replacement graft - first site in quadrant-This procedure involves the use of osseous autografts, osseous allografts, or non-osseous grafts to stimulate periodontal regeneration when the disease process has led to a deformity of the bone. This procedure does not include flap entry and closure, wound debridement, osseous contouring, or the placement of biologic materials to aid in osseous tissue regeneration or barrier membranes. Other separate procedures may be required concurrent to D4263 and should be reported using their own unique codes.

D4264 - Bone replacement graft - each additional site in quadrant This procedure involves the use of osseous autografts, osseous allografts, or non-osseous grafts to stimulate periodontal regeneration when the disease process has led to a deformity of the bone. This procedure does not include flap entry and closure, wound debridement, osseous contouring, or the placement of biologic materials to aid in osseous tissue regeneration or barrier membranes. This code is used if performed concurrently with D4263 and allows reporting of the exact number of sites involved.

D4265 - Biologic materials to aid in soft and osseous tissue regeneration: Not covered and is considered member liability.

CRITERIA:

Dentist advisor review required for multiple bone grafts on the same day by the same dentist. A single site for reporting bone replacement grafts consists of one contiguous area regardless of the number of teeth involved. Another site on the same tooth is considered part of the first site reported. Non-contiguous areas involving different teeth may be reported as additional sites.

LIMITATIONS:

DOCUMENTATION:

Current periapical xrays Current periodontal charting

FREQUENCY:

1 per site per 36 months. Not covered within 36 months following periodontal surgery in the same mouth area and is considered member liability.

RELATIONSHIP TO OTHER CODES: (for payment purposes)

D4346 when performed within 6 months of D4355, D4910, D4341/D4342 or surgical periodontal procedures is considered integral. A participating dentist may not bill the member

Bone grafts provided on other than natural teeth should be reported with the appropriate codes:

D3428, D3429 - Bone graft in conjunction with periradicular surgery

- D6103 Bone graft for repair of peri-implant defect
- D6104 Bone graft at time of implant placement.
- D7950 Osseous, osteoperiosteal or cartilage graft of the mandible or maxilla
- D7953 Bone replacement graft for ridge augmentation
- D7955 Repair of maxillofacial soft and/or hard tissue defect

PER ADA CDT 2016

DENTAL COVERAGE POLICY - Occlusal Guards



EFFECTIVE DATE: 09/17/2009 POLICY LAST UPDATED: 09/01/2016

INTERNAL POLICY DESCRIPTION:

A nightguard is a removable dental appliance that has been designed to minimize the effects of bruxism (grinding), and other occlusal factors, on the dentition. This appliance would be covered when evidence of clenching and/or grinding has damaged the dentition to reduce further damage/breakdown.

Occlusal guards are covered only when specified by the group/plan. If covered, occlusal guards are limited to once in a 5 year period.

A nightguard is not used, and will not be a covered benefit, to treat temporomandibular joint dysfunction, sleep apnea or snoring. Appliances used to treat TMJ dysfunction, sleep apnea or snoring are not covered and are considered member liability.

This appliance also does not serve as an athletic mouthguard or orthodontic retainer. Athletic mouthguards are not covered and are considered member liability. Benefits may be available for an orthodontic retainer if the member has orthodontic coverage.

CODES:

D9940 - Occlusal guard, by report: Not covered (unless group/ plan specified) and is considered member liability.

D9943 – Occlusal guard adjustment: Not covered and is considered member liability.

CRITERIA:

No review required.

LIMITATIONS: DOCUMENTATION:

FREQUENCY:

Once in a 5 year period (if covered). If covered, replacement within 5 years is not covered and is considered member liability.

RELATIONSHIP TO OTHER CODES: (for payment purposes)

PER ADA CDT 2018

DENTAL COVERAGE POLICY - Onlays



EFFECTIVE DATE: 01/01/2016 POLICY LAST UPDATED: 09/01/2016

INTERNAL POLICY DESCRIPTION:

Onlays are used as restorations on posterior teeth and involve coverage of at least one cusp. Teeth must have three surfaces involved in order to qualify for an onlay benefit. There is a five-year time limitation for replacement of an onlay and/or other major restorative procedures. Benefits for an onlay **<u>or</u>** a crown per tooth are allowed in a five-year period. Additional crown or onlay (same tooth) within the 5 year period is not covered and are considered member liability

Cementation/insertion date (delivered to the mouth) is considered the completion date for an onlay and benefits are payable for that date of service (not prep date.) Study models and temporary restorations are considered integral to the major restorative procedure. A participating dentist may not bill the member. This benefit also includes preparation, impressions, insertion and post-operative care. Recementation of an onlay, within 12 months of delivery of the onlay, is considered integral to the comprehensive procedure. A participating dentist may not bill the member. Onlays are allowed only on permanent teeth. An onlay may be contractually not covered, with the member responsible for payment, if the following conditions exist:

- Treatment to restore tooth structure that is lost due to attrition, erosion and/or abrasion (unless imminent pulpal danger)
- Placement of an onlay on a tooth for reasons deemed cosmetic in nature.
- Onlays placed solely to increase vertical dimension, restore occlusion, or correct congenital defects.

CODES:

D2542 -Onlay-metallic-two surfaces: Not covered; may receive alternate benefit of amalgam.

D2543 -Onlay-metallic-three surfaces

D2544 -Onlay-metallic-four or more surfaces

D2642 -Onlay-porcelain/ceramic-two surfaces: Not covered; may receive alternate benefit of amalgam.

D2643 -Onlay-porcelain/ceramic-three surfaces

D2644 -Onlay-porcelain/ceramic-four or more surfaces

D2662 -Onlay-resin-based composite-two surfaces: Not covered; may receive alternate benefit of amalgam.

D2663 -Onlay-resin-based composite-three surfaces

D2664 -Onlay-resin-based composite-four or more surfaces

CRITERIA:

Dentist Advisor Review

The advisor will consider for benefits when a tooth is decayed or fractured to the degree that an amalgam or composite filling is inadequate to restore the tooth. A tooth must have a sound endodontic and periodontal prognosis to be considered eligible for crown coverage. Specific guideline criteria for a crown must be met to qualify for this service.

Craze lines do not qualify as a "crack" in a tooth. LIMITATIONS:

DOCUMENTATION:

A pre-operative periapical x-ray or bitewing x-ray (if tooth is not endo-treated), detailed narrative (if applicable)

FREQUENCY:

One onlay **OR** crown per tooth in a five-year period.

Additional crown or onlay (same tooth) within the 5 year period are not covered and are considered member liability

RELATIONSHIP TO OTHER CODES: (for payment purposes)

Recementation of an onlay, within 12 months of delivery of the onlay, is considered integral to the comprehensive procedure. A participating provider may not bill the member.

PER ADA CDT 2018

DENTAL COVERAGE POLICY-Oral Evaluations



EFFECTIVE DATE: 1/1/2016 POLICY LAST UPDATED: 09/01/2016

INTERNAL POLICY DESCRIPTION

Most groups cover one (1) oral examination per calendar year (first oral evaluation code received for processing in the calendar year.) performed by a general dentist (to include pedodontists and prosthodontists). Exams by other specialists are not covered and are considered member liability.

CODES:

D0120 -Periodic oral evaluation-established patient

D0140 -Limited oral evaluation-problem focused

D0145 -Oral evaluation for a patient under three years of age and counseling with primary caregiver: D0150 -Comprehensive oral evaluations-new or established patient: full allowance if the patient has no history of active treatment (including exams) by the same dentist/dental office in the past 3 years; if patient has had treatment in this time period, allowance will be equal to that of a periodic oral evaluation and the participating dentist cannot charge the patient for the difference.

D0160 -Detailed and extensive oral evaluation-problem focused: Not covered and is considered member liability.

D0170 -Re-evaluation-limited, problem focused (established patient; not post-operative visit): Considered integral to initial procedure. A participating dentist may not bill the member.

D0171 – Re-evaluation – post operative visit: Considered integral to initial procedure. A participating dentist may not bill the member.

D0180 -Comprehensive periodontal evaluation-new or established patient: usually performed by a specialist -Not covered and is considered member liability.

D0190 - Screening of a patient - A screening, including state or federally mandated screenings, to determine an individual's need to be seen by a dentist for diagnosis - Not covered and is considered member liability.

D0191 - Assessment of a patient - A limited clinical inspection that is performed to identify possible signs of oral or systemic disease, malformation, or injury, and the potential need for referral for diagnosis and treatment - Not covered and is considered member liability.

CRITERIA: LIMITATIONS: FREQUENCY: Once per calendar year, unless otherwise specified by contract. DOCUMENTATON: RELATIONSHIP TO OTHER CODES: (for payment purposes) PER ADA CDT 2018

DENTAL COVERAGE POLICY-Oral Pathology Laboratory



EFFECTIVE DATE: 11/26/2008 POLICY LAST UPDATED: 09/01/2016

INTERNAL POLICY DESCRIPTION

The procedure codes listed are generally performed in a pathology laboratory and do not include the removal of a tissue sample from the patient, therefore are not covered procedures and are considered member liability.

CODES:

D0472 -Accession of tissue, gross examination, preparation and transmission of written reportD0473 -Accession of tissue, gross and microscopic examination, preparation and transmission of written report D0474 -Accession of tissue, gross and microscopic examination, including assessment of surgical margins for presence of disease, preparation and transmission of written report

D0480 -Accession of exfoliative cytologic smears, microscopic examination, preparation and transmission of written report

D0486 - Accession of transepithelial cytologic sample, microscopic examination, preparation and transmission of written report" "Pathological analysis, and written report of findings, of cytologic sample of disaggregated transepithelial cells

D0475 -Decalcification procedureD0476 -Special stains for microorganisms

D0477 - Special stains, not for microorganisms

D0478 - Immunohistochemical stains

D0479 - Tissue in-situ hybridization, including interpretation

D0481 -Electron microscopy-diagnostic

D0482 -Direct immunofluorescence

D0483 -Indirect immunofluorescence

D0484 -Consultation on slides prepared elsewhereD0485 -Consultation, including preparation of slides from biopsy material supplied by a referring sourceD0502 -Other oral pathology procedures, by report D0999 -Unspecified diagnostic procedure, by report: I.C. review (individual consideration) may be made.

CRITERIA: LIMITATIONS: FREQUENCY: DOCUMENTATON: RELATIONSHIP TO OTHER CODES: (for payment purposes)

PER ADA CDT 2018

DENTAL COVERAGE POLICY-Orthodontics



EFFECTIVE DATE: 01/01/2016 POLICY LAST UPDATED: 09/01/2016

INTERNAL POLICY DESCRIPTION

Dependents up to the age of 19 are eligible for orthodontic benefits if the specific contract includes orthodontic coverage. Benefits continue until December 31st in the year of the member's 19th birthday, and is subject to a separate lifetime orthodontic maximum allowance. Adult orthodontic coverage may be available, but is group specific and not part of the customary orthodontic benefits.

Initial payment for orthodontic services will be made upon receipt of initial banding date. Orthodontic payments are generally based on the length of treatment. If the length of treatment is six months or less, Blue Cross Dental's allowance will be made in one payment. Lump sum payments may be made on treatment plans over six months in length if Blue Cross Dental's total liability is \$1000 or less. In most cases, orthodontic treatment will involve an initial payment followed by quarterly payments. Quarterly payments are processed automatically and no further claims are required.

Payments are generally issued as follows (contractual or group specific exceptions may apply):

•25% of the total amount payable by Blue Cross Dental will be paid upon placement of the bands or appliance as the initial payment.

•The remaining 75% is paid by Blue Cross Dental in equal quarterly payments and one final payment based on the estimated length of treatment and the patient's benefits.

•The subscriber/patient must be enrolled with Blue Cross Dental during each month that payment is made.

•Quarterly payments are automatically processed- it is not necessary to submit claims for quarterly payments.

•If the patient's lifetime maximum has been met before the payment schedule has been completed, further payments are discontinued.

Orthodontic treatment "in progress" is calculated the following ways:

New Enrollee

- The subscriber/patient must be enrolled on the date of banding or appliance placement to receive payment for these services.
- If the patient is enrolled after appliance placement, they may be eligible to receive quarterly payments for treatment "in progress"
- As soon as the patient becomes eligible for Blue Cross Dental orthodontic benefits, a claim should be submitted for the orthodontic treatment "in progress" including diagnosis, treatment plan, total fee, banding or appliance date and estimated total duration of treatment on the claim.
- Blue Cross Dental then calculates the amount the plan will cover for the remaining treatment in quarterly payments. The Dental Explanation of Benefits indications the amount the plan will cover for the remainder of the "in progress" treatment.
- •Transferring from another Dentist

- If the patient transfers from a different dentist, the new dentist must submit a claim to Blue Cross Dental indicating the total remaining months of treatment, total fee and the banding date if the patient was rebanded.
- Payments for services provided by the new dentist will be calculated based on the remaining orthodontic benefits and remaining length of treatment.
- It is the dentist's and the patient's responsibility to notify Dental Customer Service if orthodontic treatment is discontinued, completed sooner than anticipated or if the patient transfers to another dentist.
- When rebanding a transfer patient, it should be indicated that the patient was rebanded and the rebanding date.
- If the patient was not rebanded, it should be indicated the date that the new dentist assumed responsibility for the treatment plan.

CODES:

D8010 - Limited orthodontic treatment of the primary dentition

D8020 - Limited orthodontic treatment of the transitional dentition

D8030 - Limited orthodontic treatment of the adolescent dentition

D8040 - Limited orthodontic treatment of the adult dentition

D8050 - Interceptive orthodontic treatment of the primary dentition

D8060 - Interceptive orthodontic treatment of the transitional dentition

D8070 - Comprehensive orthodontic treatment of the transitional dentition

D8080 - Comprehensive orthodontic treatment of the adolescent dentition

D8090 - Comprehensive orthodontic treatment of the adult dentition

D8210 - Removable appliance therapy

D8220 - Fixed appliance therapy

D8660 - Pre-orthodontic treatment visit: Not covered and is considered member liability.

D8670 - Periodic orthodontic treatment visit (as part of contract): Considered integral to complete orthodontic treatment. A participating dentist may not bill a member.D8680 - Orthodontic retention (removal of appliances, construction and placement of retainer(s))

D8681 – Removable orthodontic retainer adjustment: Not covered and is considered member liability.

D8690 - Orthodontic treatment (alternative billing to a contract fee): Not covered and is considered member liability.

D8691 - Repair of orthodontic appliance: Not covered and is considered member liability.

D8692 - Replacement of lost or broken retainer: Not covered and is considered member liability.

D8693 - Rebonding or recementing of fixed retainers: Not covered and is considered member liability.

D8694 - Repair of fixed retainers, includes reattachment: Not covered and is considered member liability.

D8695 – Removal of fixed orthodontic appliances for reasons other than completion of treatment: Not covered and is considered member liability.

CRITERIA:

LIMITATIONS:

Periodic orthodontic treatment visits are considered integral to the complete orthodontic treatment plan.

All retention and case finishing procedures are considered integral to the total case fee.

Observations and adjustments are considered integral to the payment for retention appliances.

A participating dentist may not bill a member for integral services.

DOCUMENTATION:

FREQUENCY:

RELATIONSHIP TO OTHER CODES: (for payment purposes)

Payment for diagnostic services in conjunction with orthodontic services is applied to the member's orthodontic maximum.

PER ADA CDT 2018

DENTAL COVERAGE POLICY- Osseous Surgery



EFFECTIVE DATE: 01/01/2016 POLICY LAST UPDATED: 01/01/2018

INTERNAL POLICY DESCRIPTION:

Osseous surgery is a benefit when a patient exhibits moderate to advanced periodontal disease. It is performed to modify the bony support of teeth by reshaping the alveolar process in order to achieve a more physiologic form.

CODES:

D4260 -Osseous surgery (including flap entry and closure)-four or more contiguous teeth or tooth bounded spaces per quadrant

D4261 -Osseous surgery (including flap entry and closure)-one to three contiguous teeth or tooth bounded spaces per quadrant

CRITERIA:

Dentist Advisor review required.

Pocket depths of 5mm or more and radiographic evidence of interproximal bone loss and/or vertical bone loss support the need for osseous surgery. The number of teeth within a quadrant, with qualifying pocket depths and radiographic evidence of bone loss, determines the appropriate code, D4260 or D4261.

LIMITATIONS:

DOCUMENTATION:

Current periodontal charting and xrays More than 2 quadrants performed on the same day requires explanation as to why services were provided on the same date.

FREQUENCY:

Once per mouth area per 36 months.

Not covered if performed within 36-months of osseous surgery, grafting or guided tissue regeneration in the same mouth area and member is liable for payment.

RELATIONSHIP TO OTHER CODES: (for payment purposes)

Crown lengthening procedures performed by the same dentist on the same date of service as osseous surgery (same treatment site) are considered integral to the osseous surgery. A participating dentist may not bill the member.

If performed within 36 months of gingival flap or gingivectomy (same treatment site), payment for osseous surgery will be offset with gingival flap or gingivectomy.

D4346 when performed within 6 months of D4355, D4910, D4341/D4342 or surgical periodontal procedures is considered integral. A participating dentist may not bill the member

PER ADA CDT 2018

DENTAL COVERAGE POLICY- Other Covered Surgical Procedures



EFFECTIVE DATE: 01/01/2016 POLICY LAST UPDATED: 09/01/2016

INTERNAL POLICY DESCRIPTION:

CODES:

- D7280 Surgical access of an unerupted tooth
- D7283 Placement of device to facilitate eruption of impacted tooth
- D7285 Incisional biopsy of oral tissue- hard (bone,tooth)
- D7286 Incisional biopsy of oral tissue- soft
- D7291 Transseptal fiberotomy/supra crestal fiberotomy, by report
- D7970 Excision of hyperplastic tissue per arch
- D7971 Excision of pericoronal gingiva

CRITERIA:

No review required.

LIMITATIONS:

DOCUMENTATION:

FREQUENCY:

Allowed once per procedure per tooth per lifetime. Additional procedures (same procedure, same tooth) are not covered and are considered member liability.

Fiberotomy (D7291) limited to permanent anterior teeth and first bicuspids. D7291 in other areas is not covered and is considered member liability.

D7971 will be considered integral to endodontic and/or periodontal surgical procedures on the same date, same dentist, same mouth area. A participating dentist may not bill a member.

RELATIONSHIP TO OTHER CODES: (for payment purposes)

PER ADA CDT 2018

DENTAL COVERAGE POLICY- Other Fixed Partial Denture Services



EFFECTIVE DATE: 01/01/2016 POLICY LAST UPDATED: 09/21/2009

INTERNAL POLICY DESCRIPTION:

Additional posts used in conjunction with post and cores for bridge abutments are considered part of the comprehensive service and there is no additional benefit. Participating dentists may not charge the member. Repairs to fixed partial dentures are reviewed on an I.C. basis by the Dental Consultant and consideration for time, materials and degree of difficulty is given to determine benefits.

CODES:

D6920 - Connector bar: Not covered and is considered member liability.
D6940 - Stress breaker: Not covered and is considered member liability.
D6980 - Fixed partial denture repair necessitated by restorative material failure: IC Review
D6985 - Pediatric partial denture, fixed: Not covered and is considered member liability.

CRITERIA:

Dentist Advisor Review

D6980: Individual consideration is given for time, degree of difficulty and materials used to complete the procedure.

LIMITATIONS:

DOCUMENTATION:

Narrative and copy of laboratory charges (if applicable) Pre-operative periapical, if available

FREQUENCY:

D6980 is considered integral within 12 months of insertion. After 12 months, allowed once per 36 months per tooth. Additonal repairs are not covered and are considered member liability.

RELATIONSHIP TO OTHER CODES: (for payment purposes)

PER ADA CDT 2018

DENTAL COVERAGE POLICY- Other Non-Covered Removable Prosthetics



_ _ _ _ _ _ _ _ _ _ _ _ _ _ _

EFFECTIVE DATE: 01/01/2016 POLICY LAST UPDATED: 11/14/2013

INTERNAL POLICY DESCRIPTION:

The listed procedure codes are **non-covered** dental benefits and are considered member liability.

CODES:

D5850 – Tissue conditioning, maxillary D5851 – Tissue conditioning, mandibular D5875 – Modification of removable prosthesis following implant surgery

CRITERIA:

LIMITATIONS:

DOCUMENTATION:

FREQUENCY:

RELATIONSHIP TO OTHER CODES: (for payment purposes)

PER ADA CDT 2018

DENTAL COVERAGE POLICY- Non-Covered Surgical Procedures



_ _ _ _ _ _ _ _ _ _ _ _ _ _

EFFECTIVE DATE: 01/01/2016 POLICY LAST UPDATED: 09/01/2016

INTERNAL POLICY DESCRIPTION:

The listed procedure codes are **<u>non-covered</u>** dental benefits and are considered member liability.

CODES:

D7260	Oral antral fistula closure
D7261	Primary closure of a sinus perforation
D7272	Tooth transplantation (includes reimplantation from one site to another and splinting
	and/or stabilization)
D7282	Mobilization of erupted or malpositioned tooth to aid eruption: not covered.
D7287	Exfoliative cytological sample collection
D7288	Brush biopsy-transepithelial sample collection
D7290	Surgical repositioning of teeth: not covered.
D7292	Surgical placement: temporary anchorage device [screw retained plate] requiring surgical
	flap
D7293	Surgical placement: temporary anchorage device requiring surgical flap
D7294	Surgical placement: temporary anchorage device without surgical flap
D7295	Harvest of bone for use in autogenous grafting procedure
D7296	Corticotomy – one to three teeth or tooth spaces, per quadrant
D7297	Corticotomy – four or more teeth or tooth spaces, per quadrant
D7410	Radical excision - lesion diameter up to 1.25 cm
D7411	Excision of benign lesion greater than 1.25 cm
D7412	Excision of benign lesion, complicated
D7413	Excision of malignant lesion up to 1.25 cm
D7414	Excision of malignant lesion greater than 1.25 cm
D7415	Excision of malignant lesion, complicated
D7440	Excision of malignant tumor-lesion diameter up to 1.25 cm
D7441	Excision of malignant tumor - lesion diameter greater than 1.25 cm
D7465	Destruction of lesion(s) by physical or chemical method, by report
D7461	Removal of nonodontogenic cyst or tumor - lesion diameter greater than 1.25 cm
D7490	Radical resection of maxilla or mandible
D7520	Incision and drainage of abscess - extraoral soft tissue
D7521	Incision and drainage of abscess - extraoral soft tissue (includes drainage of multiple facial
	spaces)
D7530	Removal of foreign body, skin, or subcutaneous alveolar tissue
D7540	Removal of reaction-producing foreign bodies - musculoskeletal system
D7550	Sequestrectomy for osteomyelitis
D7560	Maxillary sinusotomy for removal of tooth fragment or foreign body
D7610	Maxilla, open reduction (teeth immobilized if present)
D7620	Maxilla, closed reduction (teeth immobilized if present)

- D7630 Mandible, open reduction (teeth immobilized if present)
- D7640 Mandible, closed reduction (teeth immobilized if present)
- D7650 Malar and/or zygomatic arch, open reduction
- D7660 Malar and/or zygomatic arch, closed reduction
- D7670 Alveolus, closed reduction, may include stabilization of teeth
- D7671 Alveolus, open reduction, may include stabilization of teeth
- D7680 Facial bone-complicated reduction with fixation and multiple surgical approaches
- D7710 Maxilla open reduction
- D7720 Maxilla closed reduction
- D7730 Mandible open reduction
- D7740 Mandible closed reduction
- D7750 Malar and/or zygomatic arch open reduction
- D7760 Malar and/or zygomatic arch closed reduction
- D7770 Alveolus, open reduction, may include stabilization of teeth
- D7771 Alveolus, closed reduction stabilization of teeth
- D7780 Facial bones-complicated reduction with fixation and multiple surgical approaches
- D7810 Open reduction of dislocation
- D7820 Closed reduction of dislocation
- D7830 Manipulation under anesthesia
- D7840 Condylectomy
- D7850 Surgical discectomy, with/without implant
- D7852 Disc repair
- D7854 Synovectomy
- D7856 Myotomy
- D7858 Joint reconstruction
- D7860 Arthrotomy
- D7865 Arthroplasty
- D7870 Arthrocentesis
- D7871 Non-arthroscopic lysis and lavage
- D7872 Arthroscopy-diagnosis, with or without biopsy
- D7873 Arthroscopy-surgical; lavage and lysis of adhesions
- D7874 Arthroscopy-surgical; disc repositioning and stabilization
- D7875 Arthroscopy-surgical; synovectomy
- D7876 Arthroscopy-surgical;discectomy
- D7877 Arthroscopy-surgical; debridement
- D7880 Occlusal orthotic device, by report
- D7881 Occlusal orthotic device adjustment
- D7899 Unspecified TMD therapy, by report
- D7910 Suture of recent small wounds up to 5 cm
- D7911 Complicated suture up to 5 cm
- D7912 Complicated suture greater than 5 cm
- D7920 Skin graft (identify defect covered, location and type of graft)
- D7921 Collection and application of autologous blood concentrate product
- D7940 Osteoplasty-for orthognathic deformities
- D7941 Osteotomy-mandibular rami
- D7943 Osteotomy-mandibular rami with bone graft; includes obtaining the graft
- D7944 Osteotomy-segmented or subapical
- D7945 Osteotomy-body of mandible

- D7946 LeFort I (maxilla-total)
- D7947 LeFort I (maxilla-segmented)
- D7948 LeFort II or LeFort III (osteoplasty of facial bones for midface hypoplasia or retrusion)without bone graft
- D7949 LeFort II or LeFort III-with bone graft
- D7950 Osseous, osteoperiosteal, or cartilage graft of the mandible or maxilla-autogenous or nonautogenous, by report
- D7951 Sinus augmentation with bone or bone substitutes via a lateral open approach
- D7952 Sinus augmentation via a vertical approach
- D7953 Bone replacement graft for ridge preservation per site
- D7955 Repair of maxillofacial soft and/or hard tissue defect
- D7979 Non surgical Sialolithotomy
- D7980 Sialolithotomy
- D7981 Excision of salivary gland, by report
- D7982 Sialodochoplasty
- D7983 Closure of salivary fistula
- D7990 Emergency tracheotomy
- D7991 Coronoidectomy
- D7995 Synthetic graft-mandible or facial bones, by report
- D7996 Implant-mandible for augmentation purposes (excluding alveolar ridge), by report
- D7997 Appliance removal (not by dentist who place appliance), includes removal of archbar
- D7998 Intraoral placement of a fixation device not in conjunction with a fracture

CRITERIA:

LIMITATIONS:

DOCUMENTATION:

FREQUENCY:

RELATIONSHIP TO OTHER CODES: (for payment purposes)

PER ADA CDT 2018

DENTAL COVERAGE POLICY- Oral Surgical Procedures



EFFECTIVE DATE: 01/01/2016 POLICY LAST UPDATED: 09/01/2016

INTERNAL POLICY DESCRIPTION:

ALSO SEE POLICY: OTHER NON COVERED SURGICAL PROCEDURES

CODES:

- D7270 Tooth reimplantation and/or stabilization of accidentally avulsed or displaced tooth
- D7450 Removal of odontogenic cyst or tumor lesion diameter up to 1.25 cm
- D7451 Removal of odontogenic cyst or tumor lesion diameter greater than 1.25 cm
- D7460 Removal of nonodontogenic cyst or tumor-lesion diameter up to 1.25 cm
- D7471 Removal of exostosis maxilla or mandible
- D7472 Removal of torus palatinus
- D7473 Removal of torus mandibularis
- D7485 Surgical reduction of osseous tuberosity
- D7972 Surgical reduction of fibrous tuberosity

CRITERIA:

LIMITATIONS:

DOCUMENTATION:

FREQUENCY:

RELATIONSHIP TO OTHER CODES: (for payment purposes)

Removal of small cysts (D7450) are considered integral to extractions and surgical procedures if performed in the same area of the mouth on the same day by the same dentist. A participating dentist may not bill a member.

PER ADA CDT 2018

DENTAL COVERAGE POLICY -Other Preventive Services



EFFECTIVE DATE: 11/26/2008 POLICY LAST UPDATED: 09/01/2016

INTERNAL POLICY DESCRIPTION:

CODES:

D1310 -Nutritional counseling for control of dental disease: Not covered and is considered member liability.

D1320 -Tobacco counseling for the control and prevention of oral disease: Not covered and is considered member liability.

D1330 -Oral hygiene instruction: Not covered and is considered member liability.

CRITERIA: No review required.

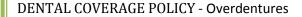
LIMITATIONS:

DOCUMENTATION:

FREQUENCY:

RELATIONSHIP TO OTHER CODES: (for payment purposes)

PER ADA CDT 2018





EFFECTIVE DATE: 09/01/2016 POLICY LAST UPDATED: 09/01/2016

INTERNAL POLICY DESCRIPTION:

An alternate benefit of a conventional complete/partial denture will be made for overdentures. The member is responsible for the difference between the allowance and the dentist's overdenture charge.

CODES:

D5863 - Overdenture - complete maxillary D5864 - Overdenture - partial maxillary D5865 - Overdenture - complete mandibular D5866 - Overdenture - partial mandibular

CRITERIA:

No review required.

LIMITATIONS:

DOCUMENTATION:

FREQUENCY:

Five year limitation on replacement. Additional dentures during the five year time period are not covered and are considered member liability.

RELATIONSHIP TO OTHER CODES: (for payment purposes)

One removable partial denture, complete or immediate denture or replacement of all teeth and acrylic on a cast metal framework (D5670, D5671) is allowed per arch per five-year period

PER ADA CDT 2018

DENTAL COVERAGE POLICY-Palliative Treatment



EFFECTIVE DATE: 09/01/2016 POLICY LAST UPDATED: 09/01/2016

INTERNAL POLICY DESCRIPTION

Palliative treatment is emergency treatment of dental pain involving a minor procedure. The dentist must provide treatment to alleviate the member's problem. If the only service provided is to evaluate the member to another dentist and/or prescribe medication, it will be considered a limited oral evaluation – problem focused (D0140). If any definitive procedure is performed on the same date of service as palliative treatment, the palliative will be considered integral to the definitive procedure. A participating dentist may not bill the member.

CODES:

D9110 -Palliative (emergency) treatment of dental pain-minor procedure

CRITERIA:

No review required; if submitted with a narrative, reason for palliative is recorded for tracking/audit purposes.

LIMITATIONS: N/A

One palliative treatment per date of service

FREQUENCY:

2 per calendar year - in combination with pulpal debridement (D3221). Only two of either of these procedures are covered in a calendar year. Additional procedures are not covered and are considered member liability.

RELATIONSHIP TO OTHER CODES: (for payment purposes)

Inclusive of any definitive treatment performed same date of service. A participating dentist may not bill the member.

PER ADA CDT 2018

DENTAL COVERAGE POLICY - Partial Dentures



EFFECTIVE DATE: 01/01/2016 POLICY LAST UPDATED: 11/14/2013

INTERNAL POLICY DESCRIPTION:

Benefits for partial dentures include adjustments, reline/rebase or repair within six months following the delivery of the partial denture to the patient. Flexible base partial dentures are considered an alternative covered treatment to a conventional partial denture. Benefits are made for additional teeth that must be added to a partial due to tooth loss.

Insertion date (delivered to the mouth) is considered the completion date for a partial denture and benefits are payable for that date of service (not impression date).

CODES:

D5211- Maxillary partial denture-resin base (including any conventional clasps, rest and teeth)

D5212 - Mandibular partial denture-resin base (including any conventional clasps, rest and teeth)

D5213 - Maxillary partial denture-cast metal framework with resin denture bases (including any conventional clasps, rest and teeth)

D5214 - Mandibular partial denture-cast metal framework with resin denture bases (any conventional clasps, rest and teeth)

D5221 - Immediate maxillary partial denture- resin base (including any conventional clasps, rest and teeth)

D5222 - Immediate mandibular partial denture- resin base (including any conventional clasps, rest and teeth)

D5223 - Immediate maxillary partial denture- cast metal framework with resin denture bases (including any conventional clasps, rest and teeth)

D5224 - Immediate mandibular partial denture- cast metal framework with resin denture bases (including any conventional clasps, rest and teeth)

D5225 - Maxillary partial denture-flexible base (including any clasps, rests and teeth)

D5226 - Mandibular partial denture-flexible base (including any clasps, rests and teeth)

D5281 - Removable unilateral partial denture-one piece cast metal (including clasps and teeth)

CRITERIA:

No review required.

LIMITATIONS:

DOCUMENTATION:

FREQUENCY:

Once per arch per five-year period.

Additional dentures during the five-year period are not covered and are considered member liability.

RELATIONSHIP TO OTHER CODES: (for payment purposes)

One removable partial denture, complete or immediate denture or replacement of all teeth and acrylic on a cast metal framework (D5670, D5671) is allowed per arch per five-year period

PER ADA CDT 2018

DENTAL COVERAGE POLICY – Periodontal Maintenance



EFFECTIVE DATE: 09/01/2016 POLICY LAST UPDATED: 01/01/2018

INTERNAL POLICY DESCRIPTION:

This procedure is instituted following periodontal therapy and continues at varying intervals, determined by the clinical evaluation of the dentist, for the life of the dentition. It includes removal of the bacterial plaque and calculus from supragingival and subgingival regions, site specific scaling and root planing and polishing the teeth.

CODES:

D4910-Periodontal maintenance

CRITERIA:

No review required.

LIMITATIONS:

Allowed under periodontal benefit, if available.

DOCUMENTATION:

If previous perio treatment is not in Blue Cross Dental history: chart notes demonstrating history of previous periodontal services

FREQUENCY:

Limited to two (2) services in a calendar year.

RELATIONSHIP TO OTHER CODES: (for payment purposes)

At least one of the following procedures must be in patient's history to qualify for perio maintenance: osseous surgery, gingivectomy/gingivoplasty by quadrant, flap procedures, tissue grafts, root planing and scaling.

Routine prophylaxis (D1110) should not be performed on the same day and will be considered integral. A partipating dentist may not bill the member.

D4910 will be considered integral to scaling and root planing or surgical periodontal procedures on same day, same dentist. A participating dentist may not bill the member.

D4346 when performed within 6 months of D4355, D4910, D4341/D4342 or surgical periodontal procedures is considered integral. A participating dentist may not bill the member

PER ADA CDT 2018

DENTAL COVERAGE POLICY- Periodontal Scaling & Root Planing



 EFFECTIVE
 DATE:
 09/01/2016

 POLICY LAST UPDATED:
 01/01/2018

INTERNAL POLICY DESCRIPTION:

This is the most frequently reported non-surgical adjunctive periodontal procedure. Plaque and calculus are removed from the crown and root surfaces of teeth through instrumentation as a therapeutic approach to periodontal disease. Root planing involves the removal of cementum and dentin that is rough and may have calculus, toxins or microorganisms attached to the surfaces. Some soft tissue debridement may occur during scaling and root planing; however, this is incidental curettage of the soft tissues. Scaling and root planing has been shown to reduce pocket depth and gingival inflammation associated with periodontal disease.

Periodontal scaling and root planing may be subject to Dentist Advisor review

Codes:

D4341 -Periodontal scaling and root planing-four or more teeth per quadrant D4342 -Periodontal scaling and root planing-one to three teeth per quadrant D4346 - Scaling in the presence of generalized moderate or severe inflammation- full mouth, after oral evaluation

CRITERIA:

Pocket depths of 4mm or more and radiographic evidence of calculus and interproximal bone loss) for scaling and root planing. The number of teeth within a quadrant with qualifying pocket depths and demonstrated bone loss determines the appropriate code, D4341 or D4342.

LIMITATIONS:

D4346 for members under age require radiographs, periodontal charting and narrative with rationale.

DOCUMENTATION:

Current periodontal charting and xrays

FREQUENCY:

Allow one (1) D4341, D4342 or D4346 per quadrant within 36 months . D4346 is considered part of the routine prophylaxis limitation; the combination of routine prophylaxis and D4346 can not exceed the prophylaxis calendar year limitation. If D4341 or D4342 is performed within 36 months (same site) of SCRP or surgical periodontal procedures, it is not covered and the member is liable for payment.

RELATIONSHIP TO OTHER CODES: (for payment purposes)

If D4341, D4342 or D4346 is performed on the same day as periodontal surgery, it is considered integral to the more comprehensive procedure. A participating dentist may not bill the member. D4346 when performed within 6 months of D4355, D4910, D4341/D4342 or surgical periodontal procedures is considered integral. A participating dentist may not bill the member.

When periodontal scaling and root planing (D4341) is billed with a prophylaxis (D1110) on the same date of service, and by the same provider, D1110 will be considered integral. A participating dentist may not bill the member.

D4342 in one site performed on the same day, same dentist as D1110 will be considered integral. A participating dentist may not bill the member.

Consideration will be made by a dentist advisor for D1110 on same day, same dentist as two limited sites of D4342.

PER ADA CDT 2018

DENTAL COVERAGE POLICY - Pins and Posts



EFFECTIVE DATE: 12/16/2008 POLICY LAST UPDATED: 09/01/2016

INTERNAL POLICY DESCRIPTION:

Pin placement in conjunction with amalgam and/or composite restorations are allowed on a per tooth basis (regardless of the number of pins used). Pins used in conjunction with a core build-up are included in the fee for the build-up and are not separately billable.

CODES:

D2951 -Pin retention-per tooth, in addition to restoration

CRITERIA: No review required

LIMITATIONS:

DOCUMENTATION:

FREQUENCY:

RELATIONSHIP TO OTHER CODES: (for payment purposes)

PER ADA CDT 2018

DENTAL COVERAGE POLICY - Post and Cores



EFFECTIVE DATE: 09/01/2016 POLICY LAST UPDATED: 09/01/2016

INTERNAL POLICY DESCRIPTION:

A post and core provides a foundation upon which a crown will be fabricated. A tooth is deemed in need of a post and core if it has been endodontically treated and requires the replacement of missing tooth structure for the purpose of obtaining adequate resistance and retention for the crown. Additional posts (indirectly fabricated or prefabricated) are considered integral to the post and core. A participating dentist may not bill the member.

CODES:

D2952 -Post and core in addition to crown, indirectly fabricated

D2953 -Each additional indirectly fabricated post -same tooth: Considered integral to D2952. A participating dentist may not bill the member.

D2954 -Prefabricated post and core in addition to crown

D2957 -Each additional prefabricated post-same tooth : Considered integral to D2954. A participating dentist may not bill the member.

CRITERIA:

Dentist Advisor Review

The Dentist Advisor evaluates the endodontic treatment (well-condensed, complete fill, etc.) and the periodontal condition of the treatment site to assure the tooth is periodontally sound to support a crown. Most teeth, once endodontically treated, will qualify for the post and core.

LIMITATIONS:

Not covered for members under age 14 (unless clinical rationale is provided) and is considered member liability.

DOCUMENTATION: Endodontic post-operative periapical x-ray

FREQUENCY:

One post and core per tooth in a five-year period. Replacements within the 5 years are not covered and are considered member liability.

RELATIONSHIP TO OTHER CODES: (for payment purposes)

Core build-up on same date of service as a post and core is considered integral to the post and core. A participating dentist may not bill the member.

Additional pins and posts required for a post and core are considered integral to the comprehensive procedure. A participating dentist may not bill the member.

PER ADA CDT 2018

DENTAL COVERAGE POLICY - Post Removal



EFFECTIVE DATE: 09/01/2016 POLICY LAST UPDATED: 09/01/2016

INTERNAL POLICY DESCRIPTION:

CODES: D2955 -Post removal

CRITERIA:

LIMITATIONS:

DOCUMENTATION:

FREQUENCY: Once per tooth per 5 years.

RELATIONSHIP TO OTHER CODES: (for payment purposes)

Considered integral to endodontic retreatment (D3346; D3347; D3348) if performed on same day by same dentist. A participating dentist may not bill the member.

PER ADA CDT 2018

DENTAL COVERAGE POLICY- Precision Attachment



_ _ _ _ _ _ _ _ _ _ _ _ _ _ _ _ _ _ _

EFFECTIVE DATE: 01/01/2016 POLICY LAST UPDATED: 09/01/2016

INTERNAL POLICY DESCRIPTION

CODES:

D5862-Precision attachment (removable prosthetics): Not covered and is considered member liability. D5867- Replacement of replaceable part of semi-precision or precision attachment (male or female component): Not covered and is considered member liability.

D6950 - Precision attachment "A male and female pair constitutes one precision attachment, and is separate from the prosthesis.": Not covered and is considered member liability.

CRITERIA:

LIMITATIONS:

DOCUMENTATION:

FREQUENCY:

RELATIONSHIP TO OTHER CODES: (for payment purposes)

PER ADA CDT 2018

DENTAL COVERAGE POLICY-Professional Consultations



EFFECTIVE DATE: 09/17/2009 POLICY LAST UPDATED: 01/01/2018

INTERNAL POLICY DESCRIPTION

Consultations may be covered if group-specified. Otherwise, consultations generally are not covered and are member liability.

CODES:

D9310 - Consultation-diagnostic service provided by dentist or physician other than requesting dentist or physician: Not covered unless group-specified and is considered member liability.

D9311 – Consultation with a medical health care professional: Not covered unless group specified and is considered member liability.

D9410 - House/extended care facility call: Not covered unless group-specified and is considered member liability.

D9420 - Hospital or ambulatory surgical center call Care provided outside the dentist's office to a patient who is in a hospital or ambulatory surgical center. Services delivered to the patient on the date of service are documented separately using the applicable procedure codes: Not covered unless group-specified and are considered member liability.

D9430 - Office visit for observation (during regularly scheduled hours)-no other services performed: Not covered unless group-specified and are considered member liability.

D9440 - Office visit-after regularly scheduled hours: Not covered unless group-specified and are considered member liability.

D9450 - Case presentation, detailed and extensive treatment planning: Not covered unless groupspecified and are considered member liability.

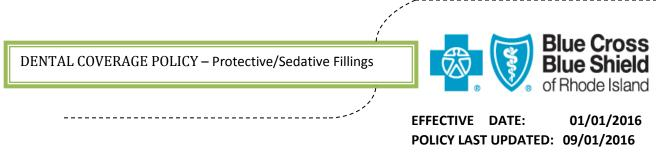
CRITERIA:

LIMITATIONS: N/A

FREQUENCY: N/A

DOCUMENTATON: N/A

RELATIONSHIP TO OTHER CODES: (for payment purposes) **PER ADA CDT 2018**



INTERNAL POLICY DESCRIPTION:

Sedative fillings are used as a temporary restoration intended to relieve pain to attempt to prevent the need for endodontic treatment.

CODES:

D2940 - Protective restoration, Direct placement of a restorative material to protect tooth and/or tissue form. This procedure may be used to relieve pain, promote healing, or prevent further deterioration. Not to be used for endodontic access closure, or as a base or liner under a restoration. Not covered and is considered member liability.

D2941 - Interim therapeutic restoration - primary dentition - placement of an adhesive restorative material following caries debridement by hand or other method for the management of early childhood caries. Not considered a definitive restoration. Not covered and is considered member liability.

D2949 - Restorative foundation for an indirect restoration - placement of a restorative material to yield a more ideal form, including eliminating any undercuts: Considered integral to the restorative procedure. A participating dentist may not bill the member.

CRITERIA:

LIMITATIONS:

DOCUMENTATION:

FREQUENCY:

RELATIONSHIP TO OTHER CODES: (for payment purposes)

PER ADA CDT 2018

DENTAL COVERAGE POLICY – Provisional Crowns



EFFECTIVE DATE: 01/01/2016 POLICY LAST UPDATED: 09/01/2016

INTERNAL POLICY DESCRIPTION:

A provisional crown is used as an interim restoration for a period of at least six (6) months, usually during a healing period or for completion of other related procedures or for aesthetics.

A provisional crown is not to be considered as a temporary crown used for routine prosthetic services.

CODES:

D2799 -Provisional crown: Not covered and are considered member liability.

CRITERIA:

LIMITATIONS:

DOCUMENTATION:

FREQUENCY:

RELATIONSHIP TO OTHER CODES: (for payment purposes)

PER ADA CDT 2018

DENTAL COVERAGE POLICY-Pulp Capping



EFFECTIVE DATE: 01/12/2009 POLICY LAST UPDATED: 09/01/2016

INTERNAL POLICY DESCRIPTION

Pulp caps are considered integral to the minor or major restorative procedures, sedative fillings or stainless steel crowns. A participating dentist may not bill the member. **CODES:**

D3110 - Pulp cap-direct (excluding final restoration): Considered integral to restoration. A participating dentist may not bill the member.

D3120 - Pulp cap-indirect (excluding final restoration): Considered integral to restoration. A participating dentist may not bill the member.

CRITERIA:

LIMITATIONS:

FREQUENCY:

RELATIONSHIP TO OTHER CODES: (for payment purposes)

PER ADA CDT 2018

DENTAL COVERAGE POLICY-Pulpotomy



EFFECTIVE DATE: 01/01/2016 POLICY LAST UPDATED: 11/14/2013

INTERNAL POLICY DESCRIPTION

Therapeutic pulpotomy is performed on primary or permanent teeth with the goal to maintain the vitality of the tooth. This procedure involves the removal of pulpal tissue from the chamber/coronal area, with no instrumentation of the canals, and is very effective in relieving pain. While the intention is to maintain the vitality of the tooth, a root canal may be required at a later date.

Pulpal debridement is performed to relieve acute pain prior to conventional root canal therapy. If performed on the same date of service as a root canal, or within90 days, by the same dentist/dental office, it is considered integral to the fee for the root canal procedure. A participating dentist may not bill the member.

CODES:

D3220 – Therapeutic pulpotomy (excluding final restoration)-removal of pulp coronal to the dentinocemental junction and application of medicament - Pulpotomy is the surgical removal of a portion of the pulp with the aim of maintaining the vitality of the remaining portion by means of an adequate dressing.

- To be performed on primary teeth.
- This is not to be construed as the first stage of root canal therapy
- Not to be used for apexogenesis

D3221 – Pulpal debridement, primary and permanent teeth - Pulpal debridement for the relief of acute pain prior to conventional root canal therapy. This procedure is not to be used when endodontic treatment is completed on the same day.

D3222 – Partial pulpotomy for apexogenesis-permanent tooth with incomplete root development -Removal of a portion of the pulp and application of a medicament with the aim of maintaining the vitality of the remaining portion to encourage continued physiological development and formation of the root. This procedure is not to be construed as the first stage of root canal therapy.

CRITERIA:

Pre and post operative periapical LIMITATIONS:

D3220 – applicable only to primary teeth

D3221 – two per calendar year in combination with palliative treatment (D9110). Only two of either of these procedures are covered in a calendar year. Additional procedures are not covered and are considered member liability.

D3222 - applicable only to permanent teeth with incomplete root development

FREQUENCY:

D3222- Once per tooth per lifetime

RELATIONSHIP TO OTHER CODES: (for payment purposes)

If a pulpotomy is performed within a 90-day period prior to a root canal, or same date of service, by the same dentist/dental office, it is considered integral to the root canal. A participating provider may not bill the member.

If partial pulpectomy for apexogenesis is performed within 90-days prior to a root canal, or same date of service, by the same dentist/dental office, it is considered integral to the root canal. A participating provider may not bill the member.

Frequency for pulpal debridement is considered in combination with palliative treatment (D9110).

PER ADA CDT 2018

DENTAL COVERAGE POLICY-Radiographs



EFFECTIVE DATE: 01/01/2016 POLICY LAST UPDATED: 09/01/2016

INTERNAL POLICY DESCRIPTION

X-rays should be taken only for clinical necessity and must be of acceptable diagnostic quality, properly identified (tooth#, L/R side) and dated. As part of the patient's clinical record, original images should be retained by the dentist, and copies submitted for use to fulfill claim review requirements. BCBSRI does not reimburse for copying costs for any part of clinical records. It is reasonable to expect that X-rays submitted for claims review are taken within a year of the treatment.

Most groups cover a FMX **or** a panoramic film once in 60 months. However, some groups vary in their time limitations. The specific subscriber coverage should be checked for the applicable time limitation. In all cases, the need for full mouth radiographs should be determined by the patient's oral condition, rather than the contract benefit.

Most plans have a limit of one (1) set of bitewings in a calendar year, but may vary with specific group coverage.

A maximum of four (4) periapical X-rays are payable in a calendar year. Xrays taken in addition to, or in excess of the limits as outlined in this policy are not covered and are considered member liability.

CODES:

D0210 -Intraoral-complete series of radiograph images (including bitewings): one (1) in 60 monthsvaries by contract (or one (1) panorex taken in that same time period)

D0220 -Intraoral-periapical first radiographic images: four (4) periapical X-rays percalendar year.

D0230 -Intraoral-periapical each additional radiographic image: four (4) periapical X-rays percalendar year.

D0240 -Intraoral-occlusal radiographic image: limited to two (2) occlusal films in a 24-month period under age 7

D0250 -Extraoral-first radiographic image: Not covered and are considered member liability.

D0251 – Extraoral posterior dental radiographic image: Not covered and is considered member liability.

D0260 -Extraoral-each additional radiographic image: Not covered and is considered member liability.

D0270 -Bitewing-single radiographic image: One set of BWX per calendar year

D0272 -Bitewings-two radiographic images: One set of BWX per calendar year

D0273 -Bitewings-three radiographic images: One set of BWX per calendar year

D0274 -Bitewings-four radiographic images: One set of BWX per calendar year

D0277 -Vertical bitewings - 7 to 8 radiographic images: One set of BWX per calendar year

D0310 - Sialography: Not covered and is considered member liability.

D0320 -Temporomandibular joint arthrogram, including injection: Not covered and is considered member liability.

D0321 -Other temporomandibular joint films, by report: Not covered and is considered member liability. D0322 -Tomographic survey: Not covered

D0330 -Panoramic radiographic image: one (1) in 60 months-varies by contract (or one (1) FMX in the same time period).

D0340 -Cephalometric radiographic image: one (1) per lifetime.

D0350 -Oral/facial photographic images obtained intraorally or extraorally: Not covered and is considered member liability.

D0351 – 3D Photographic Image: Not covered and is considered member liability.

D0364 - Cone beam CT capture and interpretation with field of view of one full dental arch - less than one whole jaw: Not covered and is considered member liability.

D0365 - Cone beam CT capture and interpretation with field of view of one full dental arch - mandible: Not covered and is considered member liability.

D0366 - Cone beam CT capture and interpretation with field of view of one full dental arch - maxilla, with or without cranium: Not covered and is considered member liability.

D0367 - Cone beam CT capture and interpretation with field of view of both jaws; with or without cranium: Not covered and is considered member liability.

D0368 - Cone beam CT capture and interpretation for TMJ series including two or more exposures: Not covered and is considered member liability.

D0369 - Maxillofacial MRI capture and interpretation: Not covered and is considered member liability. D0370 - Maxillofacial ultrasound capture and interpretation: Not covered and is considered member liability.

D0371 - Sialoendoscopy capture and interpretation: Not covered and is considered member liability. D0380 - Cone beam CT capture with limited field of view - less than one whole jaw: Not covered and is considered member liability.

D0381 - Cone beam CT capture with field of view of one full dental arch - mandible: Not covered and is considered member liability.

D0382 - Cone beam CT capture with field of view of one full dental arch - maxilla, with or without cranium: Not covered and is considered member liability.

D0383 - Cone beam CT capture with field of view of one full dental arch - : Not covered and is considered member liability.

D0384 - Cone beam CT capture for TMJ series including two or more exposures: Not covered and is considered member liability.

D0385 - Maxillofacial MRI capture: Not covered and is considered member liability.

D0386 - Maxillofacial ultrasound capture: Not covered and is considered member liability.

D0391 - Interpretation of diagnostic image by a practitioner not associated with capture of the image, including report : Not covered and is considered member liability.

D0393 - Treatment simulation using 3D image volume: Not covered and is considered member liability.

D0394 - Digital subtraction of two or more images or image volumes of the same modality: Not covered and is considered member liability.

D0395 - Fusion of two or more 3D image volumes of one or more modalities: Not covered and is considered member liability.

CRITERIA:

No review required.

LIMITATIONS:

Members under age 6 are not eligible for more than 2 BWX (not eligible D0273; D0274) in a calendar year.

D0240 limited to members age 7 and younger, 2 films per 24 month period

D0330 – for members under age 5, rationale must be submitted for consideration for payment

FREQUENCY:

Specific to the type of radiograph and the member contract

DOCUMENTATON:

RELATIONSHIP TO OTHER CODES: (for payment purposes):

A full-mouth series of X-rays (FMX) includes ten (10) or more periapical films and a set of bitewing X-rays. Periapical radiographs taken on the same day, by the same dentist as a full mouth series are considered integral to the FMX. A participating dentist may not bill the member.

Bitewing X-rays taken on the same date of service/within the same calendar year as a FMX (D0210) are considered integral to the FMX. A participating dentist may not bill the member.

For benefit purposes, bitewings taken as part of a full mouth series are considered an occurrence of bitewings.

A panoramic film and bitewing X-rays taken within 30 days of each other are benefitted up to the allowance for a FMX. If the pano and bwx are taken by the same dentist/dental office, a participating dentist may not bill the member for the difference of allowance for FMX and charge for pano and bwx. If taken by a different dentist, the member is liable for the difference.

Radiographs taken as a post operative film, as part of root canal treatment or the fabrication and insertion of prosthetic procedures are considered integral to the greater procedure. A participating dentist may not bill the member.

PER ADA CDT 2018

DENTAL COVERAGE POLICY – Recementations



EFFECTIVE DATE: 01/01/2016 POLICY LAST UPDATED: 09/01/2016

INTERNAL POLICY DESCRIPTION:

Recementation for inlays, onlays, post and cores and crowns and bridges are considered integral to the comprehensive procedure if performed within twelve (12) months of the insertion (delivery date) by the same dentist. A participating dentist may not bill the member. If a different dentist/dental office performs the recementation in this time period, an allowance for a separate benefit will be made. After the twelve-month time period, benefit for one recementation (per tooth) in a 36-month period. Additional recementations (same tooth) within 36 months are not covered are a member liability.

CODES:

D2910 -Recement inlay, onlay or partial coverage restoration D2915 -Recement cast or prefabricated post and core D2920 -Recement crown D2921 - Reattach tooth fragment, incisal edge or cusp - Not covered and is considered member liability. D6092 - Recement implant/abutment supported crown D6093 - Recement implant/abutment supported fixed partial denture D6095 - Repair implant abutment, by report

D6930 – Recement fixed partial denture

CRITERIA:

No review required

LIMITATIONS:

Considered integral to insertion when performed within 12 months of delivery date if performed by the same dentist.

DOCUMENTATION:

FREQUENCY:

One in a 36-month period per tooth.

Additional recementations (same tooth) within 36 months are not covered are a member liability. **RELATIONSHIP TO OTHER CODES:** (for payment purposes)

Recementation of a post is considered integral to recementation of a crown if provided on the same day by the same dentist. A participating dentist may not bill the member.

PER ADA CDT 2018

DENTAL COVERAGE POLICY - Repairs to Dentures



EFFECTIVE DATE: 01/01/2016 POLICY LAST UPDATED: 09/01/2016

INTERNAL POLICY DESCRIPTION:

Repairs to complete/partial dentures within six months of delivery are considered integral to the initial placement. A participating dentist may not bill the member.

CODES:

Complete Dentures

- D5511 Repair broken complete denture base, mandibular
- D5512 Repair broken complete denture base, maxillary
- D5520 Replace missing or broken teeth-complete denture (each tooth)

Partial Dentures

- D5611 Repair resin denture base, mandibular
- D5612 Repair resin denture base, maxillary
- D5621 Repair cast framework, mandibular
- D5622 Repair cast framework, maxillary
- D5630 Repair or replace broken clasp
- D5640 Replace broken teeth per tooth
- D5650 Add tooth to existing partial denture
- D5660 Add clasp to existing partial denture
- D5670 Replace all teeth and acrylic on cast metal framework (maxillary)
- D5671 Replace all teeth and acrylic on cast metal framework (mandibular)

CRITERIA:

No review required. LIMITATIONS: DOCUMENTATION:

FREQUENCY:

Considered integral within 6 months of delivery. A participating dentist may not bill the member. Repairs are allowed once per 36 month period, per arch. Additional repairs are not covered and are considered member liability.

Replacement of all teeth (D5670. D5671) is limited once per arch per 60 months. Additional occurrences of D5670, D5671 are not covered and are considered member liability.

RELATIONSHIP TO OTHER CODES: (for payment purposes)

PER ADA CDT 2018

DENTAL COVERAGE POLICY-Retrograde Fillings



_ _ _ _ _ _ _ _ _ _ _ _ _ _ _ _ _ _ _

EFFECTIVE DATE: 01/01/2016 POLICY LAST UPDATED: 09/01/2016

INTERNAL POLICY DESCRIPTION

A retrograde filling is not always required following an apicoectomy, but is usually performed to assist in sealing the apices and preventing further infection.

CODES: D3430 - Retrograde filling - per root

CRITERIA: No review required.

LIMITATIONS: Limited based on the number of roots per tooth. One retrograde filling per root.

DOCUMENTATION:

FREQUENCY:

RELATIONSHIP TO OTHER CODES: (for payment purposes)

Separate payment allowed for apicoectomy. Not covered within 30 days following root canal treatment and is considered member liability.

PER ADA CDT 2018

DENTAL COVERAGE POLICY-Root Amputation



EFFECTIVE DATE: 02/19/2009 POLICY LAST UPDATED: 09/01/2016

INTERNAL POLICY DESCRIPTION

Root amputations are usually performed to preserve a tooth that has a large bony defect and loss of periodontal support around one root of a multi-rooted tooth. A root amputation may be appropriate treatment when one root appears to be cracked and the others are healthy. To be considered successful, the crown of the tooth and at least one healthy root of the tooth must remain intact. Total success of this treatment is difficult to assess immediately. "Complete" healing may require 6-12 months, and the area of the root amputation would exhibit bone healing, minimal pocketing/tissue inflammation.

CODES:

D3450 - Root amputation - per root

CRITERIA:

LIMITATIONS:

DOCUMENTATION:

FREQUENCY:

RELATIONSHIP TO OTHER CODES: (for payment purposes)

Considered integral to a hemisection if performed on same tooth/same day by the same dentist. A participating dentist may not bill the member.

PER ADA CDT 2018

DENTAL COVERAGE POLICY-Treatment of Root Canal Obstruction



EFFECTIVE DATE: 01/01/2016 POLICY LAST UPDATED: 09/01/2016

INTERNAL POLICY DESCRIPTION

This procedure is considered integral to the root canal procedure **CODES:** D3331 – Treatment of root canal obstruction; non-surgical access

CRITERIA: LIMITATIONS:

DOCUMENTATION: FREQUENCY:

RELATIONSHIP TO OTHER CODES: (for payment purposes)

Considered integral to root canal treatment when performed by the same dentist/dental office. A participating dentist may not bill the member.

PER ADA CDT 2018

DENTAL COVERAGE POLICY-Root Canals



EFFECTIVE DATE: 01/01/2016 POLICY LAST UPDATED: 11/14/2013

INTERNAL POLICY DESCRIPTION

Root canals are performed to treat a diseased, injured or non-vital pulp in a tooth. Patients may experience varying levels of pain when a root canal is needed, some requiring immediate treatment. This procedure involves removing the pulp canal, cleaning, shaping and filling the canals. Final restoration of an endodontically-treated tooth may include an amalgam, composite, post & core and/or often, a crown.

Root canals include all procedures required to complete the service. Exams, palliative treatment, pulp test, extirpation of pulp, pulpotomy, and pulpal debridement performed 90 days within the date of service of the root canal, and all pre-operative, working and post-operative x-rays, and local anesthetic by the same dentist, are considered integral to the root canal. A participating dentist may not bill the member. The final restoration is excluded. Benefits are payable upon completion of the root canal and based on the tooth treated, not the number of canals treated, (i.e., anterior, bicuspid, molar).

Root canals that are performed only to accommodate use of a precision attachment, (or other device), are not a covered benefit and are considered member liability.

CODES:

D3310 -Endodontic therapy, anterior tooth (excluding final restoration) D3320 -Endodontic therapy, bicuspid tooth (excluding final restoration) D3330 -Endodontic therapy, molar (excluding final restoration)

CRITERIA:

LIMITATIONS:

Group Limitations: Some groups may have coverage for root canals on anterior (front) teeth only. The coverage may/may not apply an alternate benefit of an anterior root canal allowance for root canals performed on posterior teeth, with the member liable for the difference in allowance and the dentist's charge.

DOCUMENTATION:

FREQUENCY:

Once per tooth per lifetime. (Additional procedures on the same tooth will be considered retreatment).

RELATIONSHIP TO OTHER CODES: (for payment purposes)

Exams, palliative treatment, pulp tests, pulpotomy, pulpal debridement, x-rays (related to root canal), local anesthetic are considered integral to the root canal treatment. A participating dentist may not bill the member.

Benefits for retreatment of a root canal by a different dentist (than who performed the original endodontic treatment) are allowed.

Retreatment by the same dentist (that performed the original root canal) is considered integral to the initial RCT if performed within 12months. A participating dentist may not bill the member.

Root canal treatment will be offset by the amount benefitted for pulpal regeneration when pulpal regeneration was done within 12 months prior to the root canal treatment.

PER ADA CDT 2018

DENTAL COVERAGE POLICY - Sealants



EFFECTIVE DATE: 01/01/2016 POLICY LAST UPDATED: 09/01/2016

INTERNAL POLICY DESCRIPTION:

CODES:

D1351 -Sealant-per tooth: if covered by contract, sealants performed on permanent molars for patients through the age of 15; replacements limited to once per three-year time period.

D1352 - Preventive resin restoration in a moderate to high caries risk patient – permanent tooth Conservative restoration of an active cavitated lesion in a pit or fissure that does not extend into dentin; includes placement of a sealant in any radiating non-carious fissures or pits: Not covered and is considered member liability.

D1353 - Sealant repair- per tooth: Not covered and is considered member liability.

D1354 - Interim caries arresting medicament application

CRITERIA:

No review required.

LIMITATIONS:

D1351 -Covered through age 15 D1354 – Covered through age 12; Silver Nitrate and Silver Diamine Fluoride only

DOCUMENTATION:

FREQUENCY:

D1351 -Once per site in a 36 month period. D1354 – Two per 12 months ages 1-6; once per 12 months ages 7-12. Additional applications within the frequency or beyond the age limit are not covered and are considered member liability.

RELATIONSHIP TO OTHER CODES: (for payment purposes)

Considered integral if placed on the same tooth, same day by the same provider as a restoration, or when replaced within 12 months following initial sealant placement by the same dentist. A participating dentist may not bill the member.

A sealant provided within 3 years following a preventive restoration is not covered and is considered member liability.

PER ADA CDT 2018

DENTAL COVERAGE POLICY Single Crowns: Implant/Abut.Supported



EFFECTIVE DATE: 09/21/2009 POLICY LAST UPDATED: 11/14/2013

INTERNAL POLICY DESCRIPTION:

Crowns over implants are covered if the member's contract includes prosthodontic coverage. The service should be submitted for benefits with the appropriate implant crown code(s). **CODES:**

- D6058 Abutment supported porcelain/ceramic crown
- D6059 Abutment supported porcelain fused to metal crown (high noble metal)
- D6060 Abutment supported porcelain fused to metal crown (predominantly base metal)
- D6061 Abutment supported porcelain fused to metal crown (noble metal)
- D6062 Abutment supported cast metal crown (high noble metal)
- D6063 Abutment supported cast metal crown (predominantly base metal)
- D6064 Abutment supported cast metal crown (noble metal)
- D6094 Abutment supported crown (titanium)
- D6065 Implant supported porcelain/ceramic crown
- D6066 Implant supported porcelain fused to metal crown (titanium, titanium alloy, high noble metal)
- D6067 Implant supported metal crown (titanium, titanium alloy, high noble metal)

CRITERIA:

LIMITATIONS:

DOCUMENTATION:

FREQUENCY:

Once per tooth per 5 years.

RELATIONSHIP TO OTHER CODES: (for payment purposes)

PER ADA CDT 2018

DENTAL COVERAGE POLICY- Single Tooth Implant Benefit



EFFECTIVE DATE: 05/13/2009 POLICY LAST UPDATED: 11/14/2013

INTERNAL POLICY DESCRIPTION:

A single tooth implant may be covered if the member has prosthodontic coverage and meets the BCBSRI criteria (see below).

CODES:

D6010-Surgical placement of implant body: endosteal implant D6056-Prefabricated abutment-includes placement D6057-Custom abutment-includes placement

CRITERIA:

Dentist Advisor Review (All providers) The treatment site is evaluated for the following:

- Only one missing tooth in treatment area; two adjacent teeth present. (A conventional threeunit bridge could also be placed in this area).
- This benefit does not apply for replacement of a single tooth that is the most distal tooth in the quadrant as two adjacent teeth are not present.
- Remaining adjacent teeth and periodontal tissues appear to be healthy; no indication, in x-rays
 or other clinical documentation reviewed, that adjacent teeth are in need of major dental
 services, i.e., major restorative or periodontal services, or extraction
- Bone and surrounding periodontal tissues at treatment site are healthy, and existing conditions indicate a single tooth implant can be supported.

Implants in treatment sites that do not meet this criteria (in the absence of an Implant Rider) are not covered and are considered member liability.

LIMITATIONS:

Limited to replacement of a single missing tooth where natural teeth are present on either side.

DOCUMENTATION:

Predetermination: Pre-operative periapical xray or panorex, a narrative, if applicable. Payment of claim: Post-operative periapical xray or panorex, narrative, if applicable.

FREQUENCY:

Limited to a five-year replacement of the implant services **RELATIONSHIP TO OTHER CODES:** (for payment purposes)

PER ADA CDT 2018

DENTAL COVERAGE POLICY -Space Maintainers



EFFECTIVE DATE: 1/1/2016 POLICY LAST UPDATED: 01/01/2018

INTERNAL POLICY DESCRIPTION:

Space maintainers are a covered benefit for patients through age 13. The removal of a space maintainer is covered if the removal is performed by a different dentist/dental office that placed the space maintainer. If performed by the same dentist/dental office that placed the appliance, the benefit is considered integral to the initial placement. A participating dentist may not bill the member. If a space maintainer is lost, the replacement is not covered and is considered member liability.

CODES:

D1510 -Space maintainer-fixed-unilateral D1515 -Space maintainer-fixed-bilateral D1520 -Space maintainer-removable-unilateral D1525 -Space maintainer-removable-bilateral D1550 -Re-cementation of space maintainer D1555 -Removal of fixed space maintainer D1575 - Distal shoe space maintainer - fixed unilateral

CRITERIA:

No review required.

LIMITATIONS:

Covered through age 13 Limited to premature loss of primary molars and permanent first molars, or primary molars and permanent first molars that have not/will not develop. Repairs are not covered and are considered member liability.

DOCUMENTATION:

FREQUENCY:

Once appliance per site in a 5 year period. Additional appliances (same site) are not covered and are considered member liability.

Re-cementation is considered integral within 6 months of initial placement if re-cemented by the same dentist/office that delivered the appliance. Thereafter, covered once in a 6-month period. More frequent recementations are not covered and are considered member liability.

RELATIONSHIP TO OTHER CODES: (for payment purposes)

PER ADA CDT 2018

DENTAL COVERAGE POLICY – Stainless Steel/Pre-Fab Crowns



EFFECTIVE DATE: 01/01/2016 POLICY LAST UPDATED: 11/14/2013

INTERNAL POLICY DESCRIPTION:

The stainless steel and pre-fabricated crowns (listed) are covered only when a tooth cannot be restored by a filling. Some of the crowns are specifically for deciduous teeth and limited to coverage for patients to 14 years of age. Other specific limitations are listed with each code, as applicable. Stainless steel crowns, unlike other crowns, are considered a minor restorative procedure and are benefitted at the same level as amalgam and resin composite restoration coverage.

CODES:

D2929 - Prefabricated porcelain/ceramic crown-primary tooth D2930 -Prefabricated stainless steel crown-primary tooth D2931 -Prefabricated stainless steel crown-permanent tooth D2932 -Prefabricated resin crown D2933 -Prefabricated stainless steel crown with resin window D2934 -Prefabricated esthetic coated stainless steel crown-primary tooth

CRITERIA:

Dentist Advisor will consider coverage for a retained deciduous tooth for members age 14 and older with a pre-operative periapical xray to evaluate long term prognosis.

LIMITATIONS:

Covered to age 14. D2932, D2933, D2934 Eligible on primary teeth C-H and M-R. All other teeth will be allowed benefit of D2930, D2931 and subject to same benefit limitation of regular stainless steel crown with the member liable for the difference of allowance and dentist's charge. DOCUMENTATION:

FREQUENCY:

Once per tooth per lifetime Replacements within the 5 years are not covered and are considered member liability.

RELATIONSHIP TO OTHER CODES: (for payment purposes)

PER ADA CDT 2018

DENTAL COVERAGE POLICY- Surgical Extractions



EFFECTIVE DATE: 01/01/2016 POLICY LAST UPDATED: 09/01/2016

INTERNAL POLICY DESCRIPTION:

Blue Cross Dental treatment guidelines for each specific extraction/impaction procedure code are in accordance with the CDT descriptors for extractions and impactions.

General anesthesia and IV sedation are covered benefits with specified oral surgery procedures (see anesthesia policy). Local anesthetic, elevation of the flap, bone removal, sectioning of tooth, removal of the tooth structure, closure and suturing, suture removal and routine post-operative care are included in the global fee for the surgical extraction or the impaction. Treatment for dry socket is considered postoperative care and is included in the benefit for the surgical procedure - for three visits.

If an attempt to extract a tooth fails, it is not considered a completed procedure and should not be submitted for benefit consideration. The entire tooth must be extracted.

Removal of residual roots (root is encased in bone) requires incision into the gingiva area, and possibly bone, to access the root for extraction and is considered integral if performed by the same dentist who extracted the tooth.

CODES:

D7210 - Surgical removal of erupted tooth requiring removal of bone and/or sectioning of tooth, and including elevation of mucoperiosteal flap if indicated" "Includes related cutting of gingiva and bone, removal of tooth structure, minor smoothing of socket bone and closure

D7220-Removal of impacted tooth - soft tissue

D7230-Removal of impacted tooth - partially bony

D7240-Removal of impacted tooth - completely bony

D7241-Removal of impacted tooth - completely bony, with unusual surgical complications

D7250-Surgical removal of residual tooth roots (cutting procedure)

D7251- Coronectomy – intentional partial tooth removal Intentional partial tooth removal is performed when a neurovascular complication is likely if the entire impacted tooth is removed.

CRITERIA:

Dentist Advisor Review required for the following procedures for members under age 15 or over age 30.

D7230 - part of crown covered by bone; requires flap elevation and bone removal

D7240 - most or all of crown is covered by bone; requires flap elevation and bone removal Dental consultant review required for all members:

D7241 - most or all of crown covered by bone; unusually difficult or complicated due to factors such as nerve dissection, separate closure of maxillary sinus required,

or aberrant tooth position

D7251- Coronectomy – intentional partial tooth removal Intentional partial tooth removal is performed when a neurovascular complication is likely if the entire impacted tooth is removed. **LIMITATIONS:**

Third molar partial and complete bony impaction removal is not routinely covered for members under age 15 or over age 30. Documentation can be submitted for consideration. Coronectomy (D7251) only eligible on impacted teeth.

DOCUMENTATION:

D7241 -Pre-treatment radiographs and narrative required for all patients D7241 Bony impactions for members 14 and under/over age 30 – pre-treatment radiographs and narrative D7251 – Pre and post treatment xray, clinic notes and operative report FREQUENCY:

RELATIONSHIP TO OTHER CODES: (for payment purposes)

Surgical removal of roots (D7250) is considered integral to the extraction if performed by the same dentist that that performed extraction. A participating dentist may not bill the member. See anesthesia policy.

PER ADA CDT 2018

DENTAL COVERAGE POLICY- Surgical Incision



EFFECTIVE DATE: 01/01/2016 POLICY LAST UPDATED: 09/01/2016

INTERNAL POLICY DESCRIPTION:

CODES:

D7510 - Incision and drainage of abscess-intraoral soft tissue D7511 - Incision and drainage of abscess-intraoral soft tissue-complicated (includes drainage of multiple fascial spaces)

CRITERIA:

Dentist Advisor review required.

LIMITATIONS:

DOCUMENTATION:

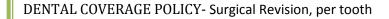
Narrative and/or operative report.

FREQUENCY:

RELATIONSHIP TO OTHER CODES: (for payment purposes)

Considered integral to other surgical procedures provided on same day, same dentist. A participating dentist may not bill the member.

PER ADA CDT 2018





EFFECTIVE DATE: 01/01/2016 POLICY LAST UPDATED: 09/01/2016

INTERNAL POLICY DESCRIPTION:

This procedure is to refine the results of a previously provided surgical procedure and is considered integral to the initial surgical procedure. A participating dentist may not bill the member. This may require a surgical procedure to modify the irregular contours of hard or soft tissue. A mucoperiosteal flap may be elevated to allow access to reshape alveolar bone. The flaps are replaced or repositioned and sutured.

CODES:

D4268-Surgical revision procedure, per tooth

CRITERIA:

LIMITATIONS:

DOCUMENTATION:

FREQUENCY:

RELATIONSHIP TO OTHER CODES: (for payment purposes)

Considered integral to initial procedure. A participating dentist may not bill the member.

PER ADA CDT 2018

DENTAL COVERAGE POLICY – Tests and Examinations



EFFECTIVE DATE: 01/01/2016 POLICY LAST UPDATED: 01/01/2018

INTERNAL POLICY DESCRIPTION:

Tests and analysis related to the following procedures are conducted in the dental office and/or laboratory. Most are non-covered procedures and are considered member liability.

CODES:

D0411 – HbA1c in-office point of service testing: Not covered and is considered member liability.

D0414 -Laboratory processing of microbial specimen to include culture and sensitivity studies,

preparation and transmission of written report: Not covered and is considered member liability. D0415 -Collection of microorganisms for culture and sensitivity: Not covered and is considered member liability.

D0416 -Viral culture: Not covered and is considered member liability.

D0417 -Collection and preparation of saliva sample for laboratory diagnostic testing: Not covered and is considered member liability.

D0418 -Analysis of saliva sample: Not covered and is considered member liability.

D0422 – Collection and preparation of genetic sample material for laboratory analysis and report: Not covered and is considered member liability.

D0423 – Genetic test for susceptibility to diseases – specimen analysis: Not covered and is considered member liability.

D0425 -Caries susceptibility tests: Not covered and is considered member liability.

D0431-Adjunctive pre-diagnostic test that aids in detection of mucosal abnormalities including premalignant and malignant lesions, not to include cytology or biopsy procedures: Not covered and is considered member liability.

D0460 -Pulp vitality tests: Considered integral to the comprehensive procedure. A participating dentist may not bill the member.

D0470 -Diagnostic casts: Considered integral to the comprehensive procedure. A participating dentist may not bill the member.

D0600 - Non-ionizing diagnostic procedure capable of quantifying, monitoring and recording changes in structure of enamel, dentin and cementum: Not covered and is considered member liability.

D0601 - Caries risk assessment and documentation, with a finding of low risk: Not covered and is considered member liability.

D0602 - Caries risk assessment and documentation, with a finding of moderate risk: Not covered and is considered member liability.

D0603 - Caries risk assessment and documentation, with a finding of high risk: Not covered and is considered member liability.

CRITERIA:

No review required.

LIMITATIONS:

DOCUMENTATION:

FREQUENCY:

RELATIONSHIP TO OTHER CODES: (for payment purposes)

PER ADA CDT 2018

DENTAL COVERAGE POLICY – Tissue Grafts



EFFECTIVE DATE: 01/01/2016 POLICY LAST UPDATED: 01/01/2018

INTERNAL POLICY DESCRIPTION:

These procedures are performed on teeth that have inadequate or no attached gingiva, to cover an exposed root, eliminate a gingival defect, eliminate the pull of frena and muscle attachments, to extend the vestibular fornix or to correct localized gingival recession.

These procedures are reimbursed by the number of "sites" treated. The following information is related to CDT defined "sites":

- If three contiguous teeth have areas of soft tissue recession, each area of recession is a single site.
- If three contiguous teeth have adjacent but separate osseous defects, each defect is a single site.
- If three contiguous teeth have a communicating interproximal osseous defect, it should be considered a single site.
- All non-communicating osseous defects are single sites.
- All edentulous non-communicating tooth positions are single sites.
- Depending on the dimensions of the defect, up to three contiguous edentulous tooth positions may be considered a single site.

Tooth Bounded Space is defined as a space created by one or more missing teeth that has a tooth on each side.

CODES:

D4270 -Pedicle soft tissue graft procedure

D4273 -Subepithelial connective tissue graft procedures, per tooth

D4275 - Soft tissue allograft

D4276 - Combined connective tissue and double pedicle graft, per tooth

D4277 - Free soft tissue graft procedure (including donor site surgery), first tooth or edentulous tooth position in graft

D4278 - Free soft tissue graft procedure (including donor site surgery), each additional contiguous tooth or edentulous tooth position in the same graft.

D4283 - Autogenous connective tissue graft procedure (used with D4273)

D4285 - Non-autogenous connective tissue graft procedure (used with D4275)

CRITERIA:

Dentist Advisor review required.

LIMITATIONS:

DOCUMENTATION:

Current periodontal charting Narrative

FREQUENCY:

Not covered if performed within 36-months on the same treatment sites.

If the service is performed within 36 months, the member is liable for payment.

RELATIONSHIP TO OTHER CODES: (for payment purposes)

Considered integral if performed on the same day, same site, same dentist as osseous surgery. A participating dentist may not bill the member.

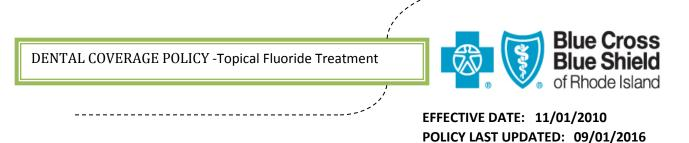
Not covered in conjunction with an implant (either to accommodate the placement of the implant or anytime thereafter) and is considered member liability.

Connective tissue grafts, combined connective tissue grafts are allowed as free grafts. The member is liable for the difference between the allowance and the dentist's charge.

Distal wedge procedure is considered integral if performed on same day, same site, same dentist as other periodontal treatment. A participating dentist may not bill the member.

D4346 when performed within 6 months of D4355, D4910, D4341/D4342 or surgical periodontal procedures is considered integral. A participating dentist may not bill the member

PER ADA CDT 2018



INTERNAL POLICY DESCRIPTION:

Fluoride treatments are paid as a separate procedure, although almost always performed in conjunction with dental prophylaxis. Benefits are contract specific. The benefit is limited to patients up to age 19.

CODES:

D1206 -Topical fluoride varnish; therapeutic application for moderate to high caries risk patients D1208 - Topical application of fluoride

CRITERIA: No review required.

LIMITATIONS: Covered through age 19 (most groups)

DOCUMENTATION:

FREQUENCY:

One (1) per member up to age 19 per calendar year (most groups). Additional fluoride treatments in the same calendar year are not covered and are considered member liability.

RELATIONSHIP TO OTHER CODES: (for payment purposes)

PER ADA CDT 2018

DENTAL COVERAGE POLICY - Unscheduled Dressing Change



_ _ _ _ _ _ _ _ _ _ _ _ _ _ .

EFFECTIVE DATE: 01/01/2016 POLICY LAST UPDATED: 09/01/2016

INTERNAL POLICY DESCRIPTION:

Considered inclusive with periodontal procedures and extractions

CODES:

D4920-Unscheduled dressing change (by someone other than treating dentist): Not covered and is considered member liability.

CRITERIA:

LIMITATIONS:

DOCUMENTATION:

FREQUENCY:

RELATIONSHIP TO OTHER CODES: (for payment purposes)

Considered integral when performed by same participating dentist/dental office as the initial procedure. A participating dentist may not bill the member.

PER ADA CDT 2018

DENTAL COVERAGE POLICY-Unspec. Adjunctive Procedure



EFFECTIVE DATE: 09/17/2009 POLICY LAST UPDATED: 11/14/2013

INTERNAL POLICY DESCRIPTION

This code is used for a procedure that does not fit a description of an existing CDT code.

CODES:

D9999 - Unspecified adjunctive procedure, by report

CRITERIA:

Individual consideration is given for time, degree of difficulty and materials used to complete the procedure. If the Dentist Advisor determines that the procedure performed meets the description of an existing CDT code, the dentist may be contacted to re-submit the claim with the appropriate code.

LIMITATIONS:

FREQUENCY:

DOCUMENTATON:

A detailed narrative, along with any clinical documentation that is available, including X-rays, treatment chart, photo, etc.

RELATIONSHIP TO OTHER CODES: (for payment purposes)

PER ADA CDT 2018

DENTAL COVERAGE POLICY-Unspec. Maxillofacial Prosthesis Procedure



EFFECTIVE DATE: 01/01/2016 POLICY LAST UPDATED: 09/01/2016

INTERNAL POLICY DESCRIPTION

This code is used for a procedure that does not fit a description of an existing CDT code.

CODES:

D5999 -Unspecified maxillofacial prosthesis, by report: Not covered and is considered member liability.

CRITERIA: LIMITATIONS:

DOCUMENTATION:

FREQUENCY:

RELATIONSHIP TO OTHER CODES: (for payment purposes)

PER ADA CDT 2018

INTERNAL POLICY DESCRIPTION

This code is used for a procedure that does not fit a description of an existing CDT code.

CODES:

D7999 - Unspecified oral surgery procedure, by report

CRITERIA:

Individual consideration is given for time, degree of difficulty and materials used to complete the procedure. If the Dentist Advisor determines that the procedure performed meets the description of an existing CDT code, the dentist may be contacted to re-submit the claim with the appropriate code.

LIMITATIONS:

DOCUMENTATION:

A detailed narrative, along with any clinical documentation that is available, including X-rays, treatment chart, photo, etc.

FREQUENCY:

RELATIONSHIP TO OTHER CODES: (for payment purposes)

PER ADA CDT 2018

DENTAL COVERAGE POLICY-Unspecified Endodontic Procedure



EFFECTIVE DATE: 03/23/2009 POLICY LAST UPDATED: 09/01/2016

INTERNAL POLICY DESCRIPTION

This code is used for a procedure that does not fit a description of an existing CDT code.

CODES:

D3999 - Unspecified endodontic procedure, by report

CRITERIA:

Individual consideration is given for time, degree of difficulty and materials used to complete the procedure. If the Dentist Advisor determines that the procedure performed meets the description of an existing CDT code, the dentist may be contacted to re-submit the claim with the appropriate code.

LIMITATIONS:

DOCUMENTATION:

A detailed narrative, along with any clinical documentation that is available, including X-rays, treatment chart, photo, etc.

FREQUENCY:

RELATIONSHIP TO OTHER CODES: (for payment purposes)

PER ADA CDT 2018

DENTAL COVERAGE POLICY-Unspecified Implant Procedure



EFFECTIVE DATE: 01/01/2016 POLICY LAST UPDATED: 11/14/2013

INTERNAL POLICY DESCRIPTION

This code is used for a procedure that does not fit a description of an existing CDT code.

CODES:

D6199 -Unspecified implant procedure, by report: Not covered and is considered member liability without implant rider.

CRITERIA:

Individual consideration is given for time, degree of difficulty and materials used to complete the procedure. If the Dentist Advisor determines that the procedure performed meets the description of an existing CDT code, the dentist may be contacted to re-submit the claim with the appropriate code.

LIMITATIONS:

This code will only be considered when the member has an implant rider benefit.

DOCUMENTATION:

A detailed narrative, along with any clinical documentation that is available, including X-rays, treatment chart, photo, etc.

FREQUENCY:

RELATIONSHIP TO OTHER CODES: (for payment purposes)

PER ADA CDT 2018

DENTAL COVERAGE POLICY-Unspecified Orthodontics



EFFECTIVE DATE: 03/25/2009 POLICY LAST UPDATED: 09/01/2016

INTERNAL POLICY DESCRIPTION

This code is used for a procedure that does not fit a description of an existing CDT code.

CODES:

D8999 - Unspecified orthodontic procedure, by report

CRITERIA:

Individual consideration is given for time, degree of difficulty and materials used to complete the procedure. If the Dentist Advisor determines that the procedure performed meets the description of an existing CDT code, the dentist may be contacted to re-submit the claim with the appropriate code.

LIMITATIONS:

DOCUMENTATION:

Detailed narrative, along with any clinical documentation that is available, including X-rays, treatment chart, photo, etc.

FREQUENCY:

RELATIONSHIP TO OTHER CODES: (for payment purposes)

PER ADA CDT 2018

DENTAL COVERAGE POLICY- Unspecified Periodontal Procedure



EFFECTIVE DATE: 03/24/2009 POLICY LAST UPDATED: 09/01/2016

INTERNAL POLICY DESCRIPTION

This code is used for a procedure that does not fit a description of an existing CDT code.

CODES:

D4999-Unspecified periodontal procedure, by report

CRITERIA:

Individual consideration is given for time, degree of difficulty and materials used to complete the procedure. If the Dentist Advisor determines that the procedure performed meets the description of an existing CDT code, the dentist may be contacted to re-submit the claim with the appropriate code.

LIMITATIONS:

DOCUMENTATION:

A detailed narrative, along with any clinical documentation that is available, including X-rays, treatment chart, photo, etc.

FREQUENCY:

RELATIONSHIP TO OTHER CODES: (for payment purposes)

PER ADA CDT 2018

DENTAL COVERAGE POLICY- Unspecified Preventive Procedure



EFFECTIVE DATE: 10/02/2013 POLICY LAST UPDATED: 09/01/2016

INTERNAL POLICY DESCRIPTION

This code is used for a procedure that does not fit a description of an existing CDT code.

CODES:

D1999-Unspecified preventive procedure, by report

CRITERIA:

Individual consideration is given for time, degree of difficulty and materials used to complete the procedure. If the Dentist Advisor determines that the procedure performed meets the description of an existing CDT code, the dentist may be contacted to re-submit the claim with the appropriate code. **LIMITATIONS:**

DOCUMENTATION:

A detailed narrative, along with any clinical documentation that is available, including X-rays, treatment chart, photo, etc.

FREQUENCY:

RELATIONSHIP TO OTHER CODES: (for payment purposes)

PER ADA CDT 2018

DENTAL COVERAGE POLICY-Unspecified Prostho Procedure



EFFECTIVE DATE: 03/25/2009 POLICY LAST UPDATED: 09/01/2016

INTERNAL POLICY DESCRIPTION

This code is used for a procedure that does not fit a description of an existing CDT code.

CODES:

D6999 -Unspecified fixed prosthodontic procedure, by report

CRITERIA:

Individual consideration is given for time, degree of difficulty and materials used to complete the procedure. If the Dentist Advisor determines that the procedure performed meets the description of an existing CDT code, the dentist may be contacted to re-submit the claim with the appropriate code. an existing CDT code, the dentist may be contacted to re-submit the claim with the appropriate code.

LIMITATIONS:

DOCUMENTATION:

A detailed narrative, along with any clinical documentation that is available, including X-rays, treatment chart, photo, etc.

FREQUENCY:

RELATIONSHIP TO OTHER CODES: (for payment purposes)

PER ADA CDT 2018

DENTAL COVERAGE POLICY- Unspecified Removable Prosthetics



EFFECTIVE DATE: 03/25/2009 POLICY LAST UPDATED: 09/01/2016

INTERNAL POLICY DESCRIPTION

This code is used for a procedure that does not fit a description of an existing CDT code.

CODES:

D5899-Unspecified removal prosthodontic procedure, by report

CRITERIA:

Individual consideration is given for time, degree of difficulty and materials used to complete the procedure. If the Dentist Advisor determines that the procedure performed meets the description of an existing CDT code, the dentist may be contacted to re-submit the claim with the appropriate code.

LIMITATIONS:

DOCUMENTATION:

A detailed narrative, along with any clinical documentation that is available, including X-rays, treatment chart, photo, etc.

FREQUENCY:

RELATIONSHIP TO OTHER CODES: (for payment purposes)

PER ADA CDT 2018

DENTAL COVERAGE POLICY- Unspecified Restorative Procedure



EFFECTIVE DATE: 12/16/2008 POLICY LAST UPDATED: 09/01/2016

INTERNAL POLICY DESCRIPTION

This code is used for a procedure that does not fit a description of an existing CDT code.

CODES:

D2999-Unspecified restorative procedure, by report

CRITERIA:

Individual consideration is given for time, degree of difficulty and materials used to complete the procedure. If the Dentist Advisor determines that the procedure performed meets the description of an existing CDT code, the dentist may be contacted to re-submit the claim with the appropriate code.

LIMITATIONS:

DOCUMENTATION:

A detailed narrative, along with any clinical documentation that is available, including X-rays, treatment chart, photo, etc.

FREQUENCY:

RELATIONSHIP TO OTHER CODES: (for payment purposes)

PER ADA CDT 2018

DENTAL COVERAGE POLICY- Vestibuloplasty



EFFECTIVE DATE: 01/01/2016 POLICY LAST UPDATED: 09/01/2016

INTERNAL POLICY DESCRIPTION:

Benefits for vestibuloplasty are limited to once in a lifetime, per arch.

CODES:

D7340 - Vestibuloplasty-ridge extension (secondary epithelialization) D7350 - Vestibuloplasty-ridge extension (including soft tissue grafts, muscle reattachment, revision of soft tissue attachment and management of hypertrophied and hyperplastic tissue)

CRITERIA:

Complex vestibuloplasty and vestibuloplasty reported with removal of hyperplastic tissue requires Dentist Advisor review.

LIMITATIONS:

DOCUMENTATION:

Operative notes

FREQUENCY:

Once per lifetime, per arch. Additional procedures are not covered and are considered member liability.

RELATIONSHIP TO OTHER CODES: (for payment purposes)

Considered integral to periodontal surgery in the same mouth area, same day, same dentist . A participating dentist may not bill the member.

PER ADA CDT 2018

DENTAL COVERAGE POLICY-Pediatric Dental Benefit



EFFECTIVE DATE: 10/01/2015 POLICY LAST UPDATED: 10/01/2015

OVERVIEW

Effective January 1, 2014, Pediatric Services including oral care has been defined as an Essential Health Benefit. For those plans that have coverage for essential health benefits, this policy defines the oral care services that will be covered for children from the ages of 0 up to the child's 19th birthday.

DENTAL REVIEW CRITERIA

Please refer to the coding section for the specific service that requires dental consultant review. If review is required, refer to the corresponding category of service below for the documentation requirements.

Major Restorative Services

Criteria:

- o Periodontically and endodontically sound permanent tooth
- o Sufficient breakdown as demonstrated on a radiograph

Required documentation:

- o Pre-operative periapical xray
- o Intra-oral photo (if available)
- o Detailed narrative (if applicable)

Endodontic Services

Criteria:

- o Sound periodontal prognosis
- o If post service review:
 - o Complete fill to the apex of each canal or calcification that prevent complete fill

Required documentation:

- o Pre-operative and post-operative periapical xrays.
- o A working film may not be substituted for a post-operative film.

Periodontal Services

Criteria:

- Scaling and root planning Pocket depths of 4mm or more or radiographic evidence of calculus and interproximal bone loss (the number of teeth with qualifying pocket depths determine the appropriate code D4341; D4342)
- Osseous surgery Pocket depths of 5mm or more and radiographic evidence of interproximal bone loss (the number of teeth with qualifying pocket depths determine the appropriate code D4260; D4261)
- o Tissue grafts 2mm of less of attached gingiva per treatment site

Required documentation:

- o Periapical xrays of treatment area
- o Full mouth periodontal chart
- o Detailed narrative (if applicable)

Removable Prosthodontic Services Required documentation:

o Detailed narrative.

Implant Services

Criteria:

o If an arch can be restored with a standard prosthesis or restoration, no benefits will be allowed for the implant or implant related services.

Required documentation:

- o Pre-operative panorex or intraoral complete series
- o Detailed narrative.
- o If payment of claim: Post-operative film of implant, with above documentation is required for review.

Fixed Prosthodontics

Criteria:

o Periodontically and endodontically sound permanent abutment teeth

Required documentation:

- o Pre-operative periapical xrays of entire treatment site
- o If there are special circumstances related to the treatment, a detailed narrative is recommended.

Oral Surgery

Required documentation:

- o Pre-operative xray of treatment site
- o Narrative (if applicable)

Orthodontic Services

*Services will not be covered when the dentition contains any more primary teeth than the primary second molars.

In addition: One of the following criteria must be met for services to be covered under this benefit:

- Maxillary/Mandibular incisor relationship: overjet of 9 mm or more with impingement where the lower incisors are impinging the palate.
- Anterior crossbite equal to or greater than 5mm (short term , interceptive therapy covered only)
- Anterior open bite (canine to canine)
- More than 1 impacted permanent tooth when the dentition contains no more primary teeth than the primary second molars.
- Posterior-unilateral crossbite involving three or more adjacent, permanent teeth, one of which must be a molar (no eruption/dentition requirements for this qualifier).
- Cleft palate deformities submitted by the surgical team.

• Treatment for skeletal deformities will be considered on an individual basis and must be submitted by the surgical team.

Required Documentation for dental consultant review:

- Extra-oral photos including frontal and profile
- 5 Intra-oral photos R/L buccal, U/L occlusal, and front incisor view
- Panoramic film
- Lateral cephalometric film
- Frontal cephalometric film (for surgical cases)
- Consultation report with diagnosis and treatment plan

Major Restorative Services-

- o The following services are limited to 1 tooth per 60 months
- o onlay metallic
- o core buildup
- o prefabricated post and core
- o crowns

Endodontic Services-

- o Therapeutic pulpotomy (excluding final restoration) If a root canal is performed within 90 days of the pulpotomy, the pulpotomy is not a covered service and will be considered part of the root canal procedure
- o Parital pulpotomy for apexogenesis permanent tooth with incomplete root formation- If a root canal is performed within 90 days of the pulpotomy, the pulpotomy is not a covered service and will be considered part of the root canal procedure
- Pulpal therapy (resorbable filling) anterior, primary tooth (excluding final restoration) Up to age 6 for primary incisiors, Up to age 11 for primary canines-Limited to once per tooth per lifetime
- Pulpal therapy (resorabable filling) posterior, primary tooth (excluding final restoration) Up to age 11 for primary molars Limited to once per tooth per lifetime

Periodontal Services -

- o Gingivectomy or gingivoplasty four or more teeth
- o Gingivectomy or gingivoplasty one to three teeth
- o Gingival flap procedure, including root planing, four or more teeth
- o Clinical crown lengthening-hard tissue
- o Osseous surgery (including flap entry and closure), four or more contiguous teeth or bounded teeth spaces per quadrant
- o Pedicle soft tissue graft Limited to once, per site, per 36 months
- o Subepithelial connective tissue graft procedures- Limited to once per site, per 36 months
- o Periodontal scaling and root planning-four or more teeth per quadrant-Limited to once per site per 24 months
- o Periodontal scaling and root planning-one to three teeth per quadrant-Limited to once per site per 24 months
- o Full mouth debridement to enable comprehensive evaluation and diagnosis-Limited to one per lifetime
- o Periodontal maintenance Limited to 4 per 12 months

Implant Services-

o Implants and related services are allowed once, per type of service (i.e. endosteal OR eposteal, porcelain OR metal crown), per treatment site per 60 months.

Fixed Prosthodontics -

o One fixed partial denture per treatment area per 60 months.

Oral Surgery -

Orthodontic Services -

- o Orthodontic services are not covered for:
- o Repair of damaged orthodontic appliances
- o Replacement of lost or missing appliances

o Services to alter vertical dimension and/or restore or maintain the occlusion, such as procedures that include, but are not limited to, equilibration, periodontal splinting, full mouth rehabilitation and restoration for misalignment of teeth.

PRIOR AUTHORIZATION

Dental Consultant review required

POLICY STATEMENT

Pediatric oral care services listed in this policy are covered as part of the members medical coverage for children from the ages of 0 up to child's 19th birthday when the benefit plan includes coverage for essential health benefits

No coverage is available under the members medical coverage for services not listed in this policy. These procedures would be considered not covered and are the member's responsibility up to the dentist's charge.

Orthodontic Services

Orthodontic services are not covered for:

- o Repair of damaged orthodontic appliances
- o Replacement of lost or missing appliances

o Services to alter vertical dimension and/or restore or maintain the occlusion, such as procedures that include, but are not limited to, equilibration, periodontal splinting, full mouth rehabilitation and restoration for misalignment of teeth.

If a member has started orthodontic treatment with coverage by another carrier, or no insurance coverage at all, and the treatment meets BCBSRI medical criteria for coverage, the benefit maximum for orthodontic services will be prorated according to the length of time remaining in the treatment plan. *Example:* The member has completed 12 months of a 24 month orthodontic treatment plan before becoming enrolled. BCBSRI will pay 50% (12 months remaining/24 months total) of the allowable fee towards the orthodontic treatment.

For members who began orthodontic treatment with coverage under a BCBSRI dental plan and transitioned to the Pediatric Dental Benefit without coverage disruption, orthodontic payments will be made in accordance with the terms of the plan that was in place when treatment began. Should additional orthodontic benefits be requested, the dental necessity criteria for coverage under the EHB-Pediatric Dental Benefit must be met. Payment will never exceed the Blue Cross Dental allowance for treatment rendered.

COVERAGE

Benefits may vary between groups/contracts. Please refer to the appropriate Subscriber Agreement for applicable pediatric dental benefits/coverage.

BACKGROUND

Effective January 1, 2014, Qualified Health Plans (QHPs) are required to cover Essential Health Benefits (EHBs), as defined in Section 1302(b) of the Patient Protection and Affordable Care Act. Pediatric Services including oral and vision care has been defined as essential Health Benefits. This policy defines the oral care services that will be covered for members from the ages of 0 up to the members 19th birthday. http://www.ncsl.org/issues-research/health/state-ins-mandates-and-aca-essential-benefits.aspx - 5As groups renew in 2014, most benefit plans will need to include these EHBs (some exceptions may apply to certain large groups; consult your Subscriber Agreement or Benefit Booklet for details).

CODING

Claims are filed on CDT forms and if approved, will be processed under the members medical benefit.

DIAGNOSTIC SERVICES

- o D0120 Periodic oral evaluation (one per 6 months)
- o D0140 Limited oral evaluation (one per 6 months)
- o D0150 Comprehensive oral evaluation (one per 3 years)
- o D0160 Detailed and extensive oral evaluation, problem focused, by report (one per patient, per provider per 12 months per eligible diagnosis)
- o D0180 Comprehensive periodontal evaluation (one per 3 years)
- o D0210 Intraoral complete series of radiographic images (one per 5 years, not eligible under age 5)
- o D0220 Intraoral periapical first radiographic image (4 per 12 months)
- o D0230 Intraoral periapical each additional radiographic image (4 per 12 months)
- o D0240 Intraoral occlusal film (2 in 24 months, not eligible age 8 and over)
- o D0270 Bitewing single radiographic image (maximum of 4 bitewings per 6 months)
- D0272 Bitewings two radiographic images (maximum of 4 bitewings per 6 months)
 D0273 Bitewings three radiographic images (maximum of 4 bitewings per 6 months)
- o D0274 Bitewings four radiographic images (maximum of 4 bitewings per 6 months)
- o D0277 Vertical Bitewings 7 to8 radiographic images (maximum of 4 bitewings per 6 months)
- o D0330 Panoramic radiographic image (one per 5 years, not eligible under age 5)
- o D0350 Oral/Facial photographic images
 - D0391 Interpretation of diagnostic image by a practitioner not associated with capture of the image
- o D0470 Diagnostic casts

PREVENTIVE SERVICES

- o D1110 Prophylaxis Adult (age 13 or older) (one per 6 months)
- o D1120 Prophylaxis Child (one per 2 months)
- D1206 Topical application of fluoride varnish (2 per 12 months)
- o D1208 Topical application of fluoride, excluding varnish (2 per 12 months)
- o D1351 Sealant-per tooth unrestored permanent molars (1 per tooth per 36 months)
- D1352 Preventive resin restoration in a moderate to high caries risk patient permanent tooth (under age 16- permanent molars only) (once per tooth per lifetime)
 D1354 Interim caries arresting medicament application (one per 12 months ages 7-12; two per 12 months ages 1-6)
- o D1510 Space maintainer –fixed- unilateral (under age 14- primary molars and permanent first molars only) (once per tooth per 5 years)

- o D1515 Space maintainer-fixed-bilateral (under age 14- primary molars and permanent first molars only) (once per tooth per 5 years)
- o D1520 Space maintainer-removable-unilateral (under age 14- primary molars and permanent first molars only) (once per tooth per 5 years)
- o D1525 Space maintainer-removable-bilateral (under age 14- primary molars and permanent first molars only) (once per tooth per 5 years)
- o D1550 Re-cementation of fixed space maintainer D1555 Removal of fixed spaced maintainer

MINOR RESTORATIVE SERVICES (Once per surface, per tooth per 24 months)

- o D2140 Amalgam-one surface, primary or permanent
- o D2150 Amalgam-two surface, primary or permanent
- o D2160 Amalgam-three surface, primary or permanent
- o D2161 Amalgam-four or more surfaces, primary or permanent
- o D2330 Resin-based composite-one surface, anterior
- o D2331 Resin-based composite-two surface, anterior
- o D2332 Resin-based composite-three surface anterior
- o D2335 Resin-based composite-four or more surfaces or involving incisal angle (anterior)
 - D2391 Resin-based composite once surface, posterior (allowed at amalgam allowance)
 - D2392 Resin-based composite- two surface, posterior (allowed at amalgam allowance)
 - D2393 Resin-based composite three surface, posterior (allowed at amalgam allowance)
 - D2394 Resin-based composite foru or more surfaces, posterior (allowed at amalgam allowance)
- o D2940 Protective resoration
- o D2951 Pin retention-per tooth, in addition to restoration

MAJOR RESTORATIVE SERVICES (allowed once per tooth per 5 years) (Dental Consultant review

required for all major restorative services)

- o D2510 Inlay-metallic-one surface (allowed at amalgam restoration allowance)
- o D2520 Inlay-metallic-two surfaces (allowed at amalgam restoration allowance)
- o D2530 Inlay-metallic-three surfaces (allowed at amalgam restoration allowance)
- o D2542 Onlay-metallic-two surfaces (allowed at amalgam restoration allowance)
- o D2543 Onlay-metallic-three surfaces
- o D2544 Onlay-metallic-four or more surfaces
- o D2740 Crown-porcelain/ceramic substrate
- o D2750 Crown-porcelain fused to high noble metal
- o D2751 Crown-porcelain fused to predominantly base metal
- o D2752 Crown-porcelain fused to noble metal
- o D2780 Crown-3/4 cast high noble metal
- o D2781 Crown-3/4 cast predominantly base metal
- o D2783 Crown-3/4 porcelain/ceramic
- o D2790 Crown-full cast high noble metal
- o D2791 Crown-full cast predominantly base metal
- o D2792 Crown-full cast noble metal
- o D2794 Crown-titanium
 - D2910 Re-cement or re-bond inlay, onlay, veneer or partial coverage restoration
 - D2920 Re-cement or re-bond crown
 - D2929 Prefabricated porcelain/ceramic crown-primary tooth
 - D2930 Prefabricated stainless steel crown primary tooth (once per tooth per lifetime)
 - D2931 Prefabricated stainless steel crown permanent tooth (once per tooth per lifetime)
 - D2932 Prefabricated resin crown (allowed at stainless steel allowance)
 - D2933 Prefabricated stainless steel crown with resin window (allowed at stainless steel allowance)

- D2934 Pefabricated esthetic coated stainless steel crown primary tooth
- o D2950 Core buildup, including any pins (not covered on primary teeth)
- o D2954 Prefabricated post and core, in addition to crown (not covered on primary teeth)
- o D2980 Crown repair necessitated by restorative material failure
 - D2981 Inlay repair necessitated by restorative material failure
 - D2982 Onlay repair necessitated by restorative material failure
 - D2983 Veneer repair necessitated by restorative material failure
 - D2990 Resin infiltration of incipient smooth surface lesions

ENDODONTIC SERVICES

- o D3220 Therapeutic pulpotomy (excluding final restoration)
- o D3222 Partial pulpotomy for apexogenesis permanent tooth with incomplete root formation)
- o D3230 Pulpal therapy (resorbable filling) (anterior, primary tooth under age 6; posteriorprimary tooth under age 11) (once per tooth per lifetime)
- o D3240 Pulpal therapy (resorabable filling) posterior, primary tooth (excluding final restoration) (anterior, primary tooth under age 6; posteriorprimary tooth under age 11) (once per tooth per lifetime)
- o D3310 Endodontic therapy, anterior tooth (excluding final restoration) (once per tooth per lifetime) (Dental Consultant review required)
- o D3320 Endodontic therapy, bicuspid tooth (excluding final restoration) (once per tooth per lifetime) (Dental Consultant review required)
- o D3330 Endodontic therapy, molar (excluding final restoration) (once per tooth per lifetime) (Dental Consultant review required)
- o D3346 Retreatment of previous root canal therapy-anterior (once per tooth per lifetime) (Dental Consultant review required)
- o D3347 Retreatment of previous root canal therapy-bicuspid (once per tooth per lifetime) (Dental Consultant review required)
- o D3348 Retreatment of previous root canal therapy-molar (once per tooth per lifetime) (Dental Consultant review required)
- o D3351 Apexification/recalcification/pulpal regeneration –initial visit (apical closure/calcific repair of perforations, root resorption, pulp space disinfection, etc.)
- o D3352 Apexification/recalcification/pulpal regeneration –interim medication replacement
- D3353 Apexification/recalcification/pulpal regeneration –final visit (includes completed root canal therapy- apical closure/ calcific repair of perforations, root resorption,etc)
- D3355Pulpal regeneration initial visit
 D3356 Pulpal regeneration interim medication replacement
 D3357 Pulpal regeneration completion of treatment (eligible on permanent teeth only, under age 15) (once per tooth per lifetime)
- o D3410 Apicoectomy/periradicular surgery -anterior
- o D3421 Apicoectomy/periradicular surgery -bicuspid (first root)
- o D3425 Apicoectomy/periradicular surgery -molar (first foot)
- o D3426 Apicoectomy/periradicular surgery –(each additional root)
- o D3450 Root amputation-per root (Dental Consultant review required)
- o D3920 Hemisection (including any root removal)-not including root canal therapy (Dental Consultant review required)

PERIODONTAL SERVICES (allowed once per area of the mouth per 36 months) (Dental

Consultant review required for periodontal services)

- o D4210 Gingivectomy or gingivoplasty four or more teeth o D4211 Gingivectomy or gingivoplasty one to three teeth
- D4212 Gingivectomy or gingivoplasty to allow access for restorative procedure, per tooth o D4240 Gingival flap procedure, including root planing, four or more teeth
- D4241 Gingival flap procedure, including root planing-one to three contiguous teeth or tooth bounded spaces per quadrant
- o D4249 Clinical crown lengthening-hard tissue
- o D4260 Osseous surgery (including flap entry and closure), four or more contiguous teeth or bounded teeth spaces per quadrant)

D4261 Osseous surgery (including flap entry and closure), one to three contiguous teeth or tooth bounded spaces per quadrant

D4266 Guided tissue regeneration- resorbable barrier, per site

D4267 Guided tissue regeneration - non-resorbable barrier, per site (includes membrane removal)

D4270 Pedicle soft tissue graft o
 D4273 Subepithelial connective tissue graft procedures
 D4277 Free soft tissue graft procedure (including donor site surgery), first tooth or edentulous tooth position in a graft

D4278 Free soft tissue graft procedure (including donor site surgery), each additional contiguous tooth or edentulous tooth position in same graft site

D4283 Autogenous connective tissue graft procedure (including donor and recipient surgical sites) – each additional contiguous tooth, implant or edentulous tooth position in same graft site

- o D4341 Periodontal scaling and root planning-four or more teeth per quadrant (once per site per 24 months)
- o D4342 Periodontal scaling and root planning-one to three teeth per quadrant) (once per site per 24 months)
- D4355 Full mouth debridement to enable comprehensive evaluation and diagnosis (one per lifetime)
- o D4910 Periodontal maintenance (4 per 12 months)

PROSTHODONTIC SERVICES (Prostheses limited to once per arch per 5 years)

- o D5110 Complete denture-maxillary
- o D5120 Complete denture-mandibular
- o D5130 Immediate denture-maxillary
- o D5140 Immediate denture-mandibular
- o D5211 Maxillary partial denture-resin base (including any conventional clasps, rests and teeth)
- o D5212 Mandibular partial denture-resin base (including any conventional clasps, and teeth)

rests

- o D5213 Maxillary partial denture-cast metal framework with resin denture base (including any conventional clasps, rests and teeth)
- o D5214 Mandibular partial denture-cast metal framework with resin denture base (including any conventional clasps, rests and teeth)
 - D5221 Immediate maxillary partial denture-resin base
 - D5222 Immediate mandibular partial denture resin base
 - D5223 Immediate maxillary partial denture cast metal framework with resin denture bases
 - D5224 Immediate mandibular partial denture- cast metal framework with resin denture bases
- o D5281 Removable unilateral partial denture-one piece cast metal (including clasps and teeth)
- o D5410 Adjust complete denture-maxillary
- o D5411 Adjust complete denture-mandibular
- o D5421 Adjust parital denture-maxillary

- o D5422 Adjust partial denture-mandibular
- o D5510 Repair broken complete denture base
- o D5520 Replace missing or broken teeth-complete denture (each tooth)
- o D5610 Repair resin denture base
- o D5620 Repair cast framework
- o D5630 Repair or replace broken clasp
- o D5640 Replace broken teeth-per tooth
- o D5650 Add tooth to existing partial denture
- o D5660 Add clasp to existing partial denture
- o D5710 Rebase complete maxillary denture-Limited to once per 36 months
- o D5711 Rebase complete mandibular denture-Limited to once per 36 months
- o D5720 Rebase maxillary partial denture Limited to once per 36 months
- o D5721 Rebase mandibular parital denture- Limited to once per 36 months
- o D5730 Reline complete maxillary denture (chairside)-Limited to once per 36 months
- o D5731 Reline complete mandibular denture (chairside)- Limited to once per 36 months
- o D5740 Reline maxillary partial denture (chairside)- Limited to once per 36 months
- o D5741 Reline mandibular partial denture (chairside)- Limited to once per 36 months
- o D5750 Reline complete maxillary denture (laboratory)- Limited to once per 36 months
- o D5751 Reline complete mandibular denture (laboratory)- Limited to once per 36 months
- o D5760 Reline maxillary partial denture (laboratory)- Limited to once per 36 months
- o D5761 Reline manidbular partial denture (laboratory) Limited to once per 36 months

IMPLANT SERVICES (limited to one per tooth/site per 5 years) (Dental Consultant review required)

- o D6010 Endosteal implant (once per tooth per lifetime)
 - D6011 Second stage implant surgery (once per tooth per lifetime)
- 0
- D6013 Surgical placement of mini implant (once per tooth per lifetime)
- o D6040 Eposteal Implant (once per tooth per lifetime)
- o D6050 Transosteal Implant, including hardware (once per tooth per lifetime)
- o D6055 Connecting bar implant or abutment supported
- o D6056 Prefabricated abutment
- o D6058 Abutment supported porcelain ceramic crown
- o D6059 Abutment supported porcelain fused to high noble metal crown
- o D6060 Abutment supported porcelain fused to predominantly base metal crown
- o D6061 Abutment supported porcelain fused to noble metal crown
- o D6062 Abutment supported cast high noble metal crown
- o D6063 Abutment supported cast predominantly base metal crown
- o D6064 Abutment supported cast noble metal crown
- o D6065 Implant supported porcelain ceramic crown
- o D6066 Implant supported porcelain fused to high noble metal crown
- o D6067 Implant supported metal crown
- o D6068 Abutment supported retainer for porcelain / ceramic fixed partial denture
- o D6069 Abutment supported retainer for porcelain fused to high noble metal fixed partial denture
- o D6070 Abutment supported retainer for porcelain fused to predominantly base metal fixed partial denture
- o D6071 Abutment supported retainer for porcelain fused to noble metal fixed partial denture
- o D6072 Abutment supported retainer for cast high noble metal fixed partial denture
- o D6073 Abutment supported retainer for cast predominantly base metal fixed partial denture
- o D6074 Abutment supported retainer for cast noble metal fixed partial denture

- o D6075 Implant supported retainer for ceramic fixed partial denture
- o D6076 Implant supported retainer for porcelain fused to high noble metal fixed partial denture
- o D6077 Implant supported retainer for cast metal fixed partial denture
- o D6080 Implant maintenance procedures
- o D6090 Repair implant supported prosthesis
- o D6091 Replacement of semi-precision or precision attachment
- o D6095 Repair implant abutment
- o D6100 Implant removal
 - D6101 Debridement of periimplant defect or defects surrounding a single implant

D6102 Debridement and osseous contouring of a periimplant defect or defects surrounding a single implant

- D6103 Bone graft for repair of peri-implant defect
- D6104 Bone graft at time of implant placement
- D6110 Implant /abutment supported removable denture for edentulous arch-maxillary
- D6111 Implant/abutment supported removable denture for edentulous arch mandibular
- D6112 Implant/abutment supported removable denture for partially edentulous arch-maxillary
- D6113 Implant/abutment supported removable denture for partially edentulous arch-mandibular
- D6114 Implant/abutment supported fixed denture for edentulous arch-maxillary
- D6115 Implant/abutment supported fixed denture for edentulous arch- mandibular
- D6116 Implant/abutment supported fixed denture for partially edentulous arch-maxillary
- D6117 Implant/abutment supported fixed denture for partially edentulous arch-mandibular
- D6190 Radiographic/surgical implant index, by report

FIXED PROSTHODONTICS (limited to one per tooth per 5 years) (Dental Consultant review required)

- o D6210 Pontic-cast high noble metal
- o D6211 Pontic-cast predominantly base metal
- o D6212 Pontic-cast noble metal
- o D6214 Pontic-titanium
- o D6240 Pontic-porcelain fused to high noble metal
- o D6241 Pontic-porcelain fused to predominantly base metal
- o D6242 Pontic-porcelain fused to noble metal
- o D6245 Pontic-porcelain/ceramic
- o D6548 Retainer-porcelain/ceramic for resin bonded fixed prosthesis
- D6549 Resin retainer porcelain/ceramic for resin bonded fixed prosthesis
- D6600 Inlay- porcelain/ceramic, two surfaces
- D6601 Inlay- porcelain/ceramic, three or more surfaces
- D6602 Inlay cast high noble metal, two surfaces
- D6603 Inlay cast high noble metal, three or more surfaces
- D6604 Inlay cast predominantly base metal, two surfaces
- D6605 Inlay cast predoniminantly metal, three or more surfaces
- D6606 Inlay cast noble metal, two surfaces
- D6607 Inlay cast noble metal, three or more surfaces
- D6608 Onlay porcelain/ceramic, two or more surfaces
- D6609 Onlay- porcelain/ceramic, three or more surfaces
- D6610 Onlay cast high noble metal, two surfaces
- D6611 Onlay cast high noble metal, three or more surfaces
- D6612 Onlay cast predominantly base metal, two surfaces
- D6613 Onlay cast predominantly base metal, three or more surfaces
- D6614 Onlay cast noble metal, two surfaces
- D6615 Onlay cast noble metal, three or more surfaces
- o D6740 Crown-porcelain/ceramic
- o D6750 Crown-porcelain fused to high noble metal

- o D6751 Crown-porcelain fused to predominantly base metal
- o D6752 Crown-porcelain fused to noble metal
- o D6780 Crown-3/4 cast high noble metal
- o D6781 Crown-3/4 cast predominantly base metal
- o D6782 Crown-3/4 cast noble metal
- o D6783 Crown-3/4 porcelain/ceramic
- o D6790 Crown-full cast high noble metal
- o D6791 Crown-full cast predominantly metal
- o D6792 Crown-full cast noble metal
- o D6930 Recement fixed partial dentureo
- D6980 Fixed partial denture repair necessitated by restorative material failure

ORAL SURGERY (Dental Consultant review required)

- o D7140 Extraction, erupted tooth or exposed root (elevation and/or forceps removal)
- o D7210 Surgical removal of erupted tooth requiring elevation of mucoperiosteal flap and removal of bone and/or section of tooth
- o D7220 Removal of impacted tooth-soft tissue
- o D7230 Removal of impacted tooth-partially bony
- o D7240 Removal of impacted tooth-completely bony
- o D7241 Removal of impacted tooth-completely bony with unusual surgical complications
- o D7250 Surgical removal of residual tooth roots (cutting procedure)
- o D7251 Coronectomy-intentional partial tooth removal
- o D7270 Tooth reimplantation and/or stabilization of accidentally avulsed or displaced tooth
- o D7280 Surgical access of an unerupted tooth
- o D7310 Alveoloplasty in conjunction with extractions-per quadrant
- o D7311 Alveoloplasty in conjunction with extractions-one to three teeth or tooth spaces, per quadrant
- o D7320 Alveoloplasty not in conjunction with extractions-per quadrant
- o D7321 Alveoloplasty not in conjunction with extractions-one to three teeth or tooth spaces, per quadrant
- o D7471 Removal of lateral exostosis (maxilla or mandible)
- o D7510 Incision and drainage of abscess- intraoral soft tissue
- o D7910 Suture of recent small wounds-up to 5 cm
- D7921 Collection and application of autologous blood concentrate product (once per 36 months)
- o D7971 Excision of pericoronal gingival

ADJUNCTIVE SERVICES

- o D9110 Palliative (emergency) treatment of dental pain-minor procedure
- D9223 Deep sedation/general anesthesia 15 min increments Limited to 60 minutes D9230 Inhalation of nitrous oxide/analgesia, anxiolysis (eligible under age 13 when medically necessary)

D9243 Intravenous conscious sedation/analgesia – 15 min increments – Limited to 60 minutes D9248 Non-intravenous moderate (conscious) sedation (eligible under age 13 when medically necessary)

- D9310 Consultation- diagnostic service provided by a dentist or physician other than requesting dentist or physician (1 per patient per provider per 12 months for specialities other than pedodontist or orthodontist)
- o D9610 Therapeutic drug injection, by report

- o D9930 Treatment of complications (post-surgical)-unusual circumstances, by report (Dental Consultant review required)
- D9940 Occlusal guard, by report (once per 12 months)D9951 Occlusal guard, adjustment (once per 24 months)

ORTHODONTIC SERVICES (Dental Consultant review required)

The following services are covered under medical only when the services meet the criteria for coverage in this policy (see above)

D0340 Cephalometric radiographic image

- o D8010 Limited orthodontic treatment of the primary dentition
- o D8020 Limited orthodontic treatment of the transitional dentition
- o D8030 Limited orthodontic treatment of the adolescent dentition
- o D8040 Limited orthodontic treatment of the adult dentition
- o D8050 Interceptive orthodontic treatment of the primary dentition
- o D8060 Interceptive orthodontic treatment of the transitional dentition
- o D8070 Comprehensive orthodontic treatment of the transitional dentition
- o D8080 Comprehensive orthodontic treatment of the adolescent dentition
- o D8090 Comprehensive orthodontic treatment of the adult dentition
- o D8210 Removable appliance therapy
- o D8220 Fixed appliance therapy
- o D8670 Periodic orthodontic treatment visit *
- D8680 Orthodontic retention (removal of appliances, construction and placement of retainer(s)
- o D8999 Unspecified orthodontic procedure, by report
- * these services are typically reimbursed as part of the global services

RELATED POLICIES

Not applicable.

PUBLI SHED

Provider Update, November 2013

REFERENCES:

http://www.ncsl.org/issues-research/health/state-ins-mandates-and-aca-essential-benefits.aspx http://ebn.benefitnews.com/news/hhs-defines-essential-health-benefits-ppaca-2729494-1.html